



The Test Matrix Toolbox for MATLAB (Version 3.0)

N. J. Higham

Numerical Analysis Report No. 276

September 1995

Manchester Centre for Computational Mathematics Numerical Analysis Reports

DEPARTMENTS OF MATHEMATICS

Reports available from:And over the World-Wide Web from URLsDepartment of Mathematicshttp://www.ma.man.ac.uk/MCCM/MCCM.htmlUniversity of Manchesterftp://ftp.ma.man.ac.uk/pub/narepManchester M13 9PLEngland

Nicholas J. Higham^{*}

September 22, 1995

Abstract

We describe version 3.0 of the Test Matrix Toolbox for MATLAB 4.2. The toolbox contains a collection of test matrices, routines for visualizing matrices, routines for direct search optimization, and miscellaneous routines that provide useful additions to MATLAB's existing set of functions. There are 58 parametrized test matrices, which are mostly square, dense, nonrandom, and of arbitrary dimension. The test matrices include ones with known inverses or known eigenvalues; ill-conditioned or rank deficient matrices; and symmetric, positive definite, orthogonal, defective, involutary, and totally positive matrices. The visualization routines display surface plots of a matrix and its (pseudo-) inverse, the field of values, Gershgorin disks, and two- and three-dimensional views of pseudospectra. The direct search optimization routines implement the alternating directions method, the multidirectional search method and the Nelder-Mead simplex method. We explain the need for collections of test matrices and summarize the features of the collection in the toolbox. We give examples of the use of the toolbox and explain some of the interesting properties of the Frank matrix and magic square matrices. The leading comment lines from all the toolbox routines are listed.

Key words. test matrix, MATLAB, pseudospectrum, visualization, Frank matrix, magic square matrix, random matrix, direct search optimization.

AMS subject classifications. primary 65F05

Contents

1	Distribution	2
2	Installation	2
3	Release History	2
4	Quick Reference Tables	3
5	Test Matrices	7
6	Visualization	12
7	Direct Search Optimization	15
8	Miscellaneous Routines	21

^{*}Department of Mathematics, University of Manchester, Manchester, M13 9PL, England (na.nhigham@na-net.ornl.gov). This work was supported by Science and Engineering Research Council grant GR/H52139.

9	mples	23	
	9.1	Magic Squares	23
	9.2	The Frank Matrix	25
	9.3	Numerical Linear Algebra	28
10	M-I	File Leading Comment Lines	33

1 Distribution

If you wish to distribute the toolbox please give exact copies of it, not selected routines.

2 Installation

The Test Matrix Toolbox is available by anonymous ftp from The MathWorks with URL

```
ftp://ftp.mathworks.com/pub/contrib/linalg/testmatrix
```

This document is testmatrix.ps in the same location. The MathWorks ftp server provides information on how to download a complete directory as one file.

The toolbox is also available from the URL

ftp://ftp.ma.man.ac.uk/pub/higham/testmatrix.tar.Z

This document is narep276.ps.Z in the same location. To install the toolbox from this location, download the tar file (in binary mode) into a testmatrix directory (matlab/testmatrix is recommended). Then uncompress the tar file and untar it:

```
uncompress testmatrix.tar.Z
tar xvf testmatrix
```

To try the toolbox from within MATLAB, change to the **testmatrix** directory and run the demonstration script by typing **tmtdemo**. For serious use it is best to put the **testmatrix** directory on the MATLAB path *before* the **matlab/toolbox** entries—this is because several toolbox routines have the same name as MATLAB routines and are intended to replace them (namely, compan, cond, hadamard, hilb, and pascal).

This document describes version 3.0 of the toolbox, dated September 19, 1995.

3 Release History

The first release of this toolbox (version 1.0, July 4 1989) was described in a technical report [19]. The collection was subsequently published as ACM Algorithm 694 [21]. Prior to the current version, version 3.0, the most recent release was version 2.0 (November 14 1993) [24]. Version 2.0 incorporated many additions and improvements over version 1.3 and took full advantage of the features of MATLAB 4.

The major changes in version 3.0 are as follows.

- New routines: cgs (classical Gram-Schmidt), mgs (modified Gram-Schmidt), gj (Gauss-Jordan elimination), diagpiv (diagonal pivoting factorization with partial pivoting for a symmetric matrix); adsmax, mdsmax and nmsmax for direct search optimization.
- Bug in eigsens corrected. Minor bugs in other routines corrected.

Version 3.0 of the toolbox was developed in conjunction with the book Accuracy and Stability of Numerical Algorithms [26]. The book contains a chapter A Gallery of Test Matrices which has sections

- The Hilbert and Cauchy Matrices
- Random Matrices
- "Randsvd" Matrices
- The Pascal Matrix
- Tridiagonal Toeplitz Matrices
- Companion Matrices
- Notes and References
- LAPACK
- Problems

Users of the toolbox should consult [26] for further information not contained in this document.

4 Quick Reference Tables

This section contains quick reference tables for the Test Matrix Toolbox. All the M-files in the toolbox are listed by category, with a short description. More detailed documentation is given in Section 10, or can be obtained on-line by typing help M-file_name.

Demonstration

tmtdemo Demonstration of Test Matrix Toolbox.

	Test Matrices, A–K					
augment	Augmented system matrix.					
cauchy	Cauchy matrix.					
chebspe	chebyshev spectral differentiation matrix.					
chebvan	dVandermonde-like matrix for the Chebyshev polynomials.					
chow	Chow matrix—a singular Toeplitz lower Hessenberg matrix.					
circul	Circulant matrix.					
clement	Clement matrix—tridiagonal with zero diagonal entries.					
compan	Companion matrix.					
condex	"Counterexamples" to matrix condition number estimators.					
cycol	Matrix whose columns repeat cyclically.					
dingdon	gDingdong matrix—a symmetric Hankel matrix.					
dorr	Dorr matrix—diagonally dominant, ill conditioned,					
	tridiagonal.					
dramada	hA $(0,1)$ matrix whose inverse has large integer entries.					
fiedler	Fiedler matrix—symmetric.					
forsyth	eForsythe matrix—a perturbed Jordan block.					
frank	Frank matrix—ill conditioned eigenvalues.					
gallery	Famous, and not so famous, test matrices.					
gearm	Gear matrix.					
gfpp	Matrix giving maximal growth factor for Gaussian elimination					
	with partial pivoting.					
grcar	Grcar matrix—a Toeplitz matrix with sensitive eigenvalues.					
hadamar	dHadamard matrix.					
hanowa	A matrix whose eigenvalues lie on a vertical line in the complex					
	plane.					
hilb	Hilbert matrix.					
invhess	Inverse of an upper Hessenberg matrix.					
invol	An involutory matrix.					
	A Hankel matrix with factorial elements.					
jordblo	cJordan block.					
kahan	Kahan matrix—upper trapezoidal.					
kms	Kac–Murdock–Szegö Toeplitz matrix.					
krylov	Krylov matrix.					

Test Matrices, L–Z						
lauchli	Lauchli matrix—rectangular.					
lehmer	Lehmer matrix—symmetric positive definite.					
lesp	A tridiagonal matrix with real, sensitive eigenvalues.					
lotkin	Lotkin matrix.					
makejcf	A matrix with given Jordan canonical form.					
minij	Symmetric positive definite matrix $\min(i, j)$.					
moler	Moler matrix—symmetric positive definite.					
neumann	Singular matrix from the discrete Neumann problem (sparse).					
ohess	Random, orthogonal upper Hessenberg matrix.					
orthog	Orthogonal and nearly orthogonal matrices.					
parter	Parter matrix—a Toeplitz matrix with singular values near π .					
pascal	Pascal matrix.					
pdtoep	Symmetric positive definite Toeplitz matrix.					
pei	Pei matrix.					
pentoep	Pentadiagonal Toeplitz matrix (sparse).					
poisson	Block tridiagonal matrix from Poisson's equation (sparse).					
prolate	Prolate matrix—symmetric, ill-conditioned Toeplitz matrix.					
rando	Random matrix with elements -1 , 0 or 1.					
randsvd	Random matrix with pre-assigned singular values.					
redheff	A $(0,1)$ matrix of Redheffer associated with the Riemann					
	hypothesis.					
riemann	A matrix associated with the Riemann hypothesis.					
rschur	An upper quasi-triangular matrix.					
smoke	Smoke matrix—complex, with a "smoke ring"					
	pseudospectrum.					
tridiag	Tridiagonal matrix (sparse).					
triw	Upper triangular matrix discussed by Wilkinson and others.					
vand	Vandermonde matrix.					
wathen	Wathen matrix—a finite element matrix (sparse, random entries).					
wilk	Various specific matrices devised/discussed by Wilkinson.					

x 7 •	1
V 18112	alization
v ibuu	anzauton

Γ

fv	Field of values (or numerical range).
gersh	Gershgorin disks.
ps	Dot plot of a pseudospectrum.
pscont	Contours and colour pictures of pseudospectra.
see	Pictures of a matrix and its (pseudo-) inverse.

	Decompositions and Factorizations						
cgs	Classical Gram–Schmidt QR factorization.						
cholp	Cholesky factorization with pivoting of a positive semidefinite						
	matrix.						
cod	Complete orthogonal decomposition.						
diagpiv	v Diagonal pivoting factorization with partial pivoting.						
ge	Gaussian elimination without pivoting.						
gecp	Gaussian elimination with complete pivoting.						
gj	Gauss-Jordan elimination to solve $Ax = b$.						
mgs	Modified Gram–Schmidt QR factorization.						
poldec	Polar decomposition.						
signm	Matrix sign decomposition.						

Direct Search Optimization

adsmax Alternating directions direct search method.

mdsmax Multidirectional search method for direct search optimization.

mmsmax Nelder-Mead simplex method for direct search optimization.

	Miscellaneous					
bandred	Band reduction by two-sided unitary transformations.					
chop	Round matrix elements.					
comp	Comparison matrices.					
cond	Matrix condition number in 1, 2, Frobenius, or ∞ -norm.					
cpltaxes	Determine suitable axis for plot of complex vector.					
dual	Dual vector with respect to Hölder <i>p</i> -norm.					
eigsens	Eigenvalue condition numbers.					
house	Householder matrix.					
matrix	Test Matrix Toolbox information and matrix access by number.					
matsignt	tMatrix sign function of a triangular matrix.					
pnorm	Estimate of matrix p-norm $(1 \le p \le \infty)$.					
qmult	Pre-multiply by random orthogonal matrix.					
rq	Rayleigh quotient.					
seqa	Additive sequence.					
seqcheb	Sequence of points related to Chebyshev polynomials.					
seqm	Multiplicative sequence.					
show	Display signs of matrix elements.					
skewpart	$\sharp Skew-symmetric$ (skew-Hermitian) part.					
sparsify	Randomly sets matrix elements to zero.					
sub	Principal submatrix.					
symmpart	zSymmetric (Hermitian) part.					
trap2tr:	iUnitary reduction of trapezoidal matrix to triangular form.					

5 Test Matrices

Numerical experiments are an indispensable part of research in numerical analysis. We do them for several reasons:

- To gain insight and understanding into an algorithm that is only partially understood theoretically.
- To verify the correctness of a theoretical analysis and to see if the analysis completely explains the practical behaviour.
- To compare rival methods with regard to accuracy, speed, reliability, and so on.
- To tune parameters in algorithms and codes, and to test heuristics.

One of the difficulties in designing experiments is finding good test problems—ones that reveal extremes of behaviour, cover a wide range of difficulty, are representative of practical problems, and (ideally) have known solutions. In many areas of numerical analysis good test problems have been identified, and several collections of such problems have been published. For example, collections are available in the areas of nonlinear optimization [33], linear programming [13], [31], ordinary differential equations [10], and partial differential equations [34].

Probably the most prolific devisers of test problems have been workers in matrix computations. Indeed, in the 1950s and 1960s it was common for a whole paper to be devoted to a particular test matrix: typically its inverse or eigenvalues would be obtained in closed form. An early survey of test matrices was given by Rutishauser [36]; most of the matrices he discusses come from continued fractions or moment problems. Two well-known books present collections of test matrices. Gregory and Karney [15] deal exclusively with the topic, while Westlake [43] gives an appendix of test matrices. In the 24 years since these books appeared several interesting matrices have been discovered (and in fact both books omit some worthy test matrices that were known at the time).

The Test Matrix Toolbox contains an up-to-date, well documented and readily accessible collection of test matrices. The matrices are given in the form of self-documenting MATLAB M-files. For some of the matrices we give mathematical formulas for the matrix elements in comment lines; in other cases the formulas can be reconstructed from the MATLAB code. We do not give exhaustive descriptions of matrix properties, or proofs of these properties; instead, in the comment lines we list a few key properties and give references where further details can be found.

With a few exceptions each of the 58 matrices satisfies the following requirements:

- It is a square matrix with one or more variable parameters, one of which is the dimension. Thus it is actually a parametrized family of matrices of arbitrary dimension.
- It is dense.
- It has some property that makes it of interest as a test matrix.

The first criterion is enforced because it is often desirable to explore the behaviour of a numerical method as parameters such as the matrix dimension vary. The third criterion is somewhat subjective, and the matrices presented here represent the author's personal choice. Note that we have omitted plausible matrices that we thought not "sufficiently different" from others in the collection. Although all but two of our test matrices are usually real, those with an arbitrary parameter can be made complex by choosing a non-real value for the parameter.

As well as their obvious application to research in matrix computations we hope that the matrices presented here will be useful for constructing test problems in other areas, such as optimization (see, for example, [3]) and ordinary differential equations.

We mention some other collections of test matrices that complement ours. The Harwell-Boeing collection of sparse matrices, largely drawn from practical problems, is presented by Duff, Grimes and Lewis [8], [9]. Bai [2] is building a collection of test matrices for the large-scale nonsymmetric eigenvalue problem. Zielke [46] gives various parametrized rectangular matrices of fixed dimension with known generalized inverses. Demmel and McKenney [7] present a suite of Fortran 77 codes for generating random square and rectangular matrices with prescribed singular values, eigenvalues, band structure, and other properties. This suite is part of the testing code for LAPACK [1]. Our focus is primarily on non-random matrices but we include a class of random matrices **randsvd** that has some of the features of the Demmel and McKenney test set.

Where possible, we have chosen the names of the test matrices eponymously, since it is easier to remember, for example, "the Kahan matrix", than "Example 3.8". For portability reasons we restrict all M-file names in the toolbox to eight characters (since this is the limit in the MSDOS operating system, under which the Microsoft Windows version of MATLAB runs). We have written a routine matrix that accesses the matrices by number rather than by name; this makes it easy to run experiments on the whole collection of matrices (with parameters other than the matrix dimension set to their default values.)

The matrices described here can be modified in various ways while still retaining some or all of their interesting properties. Among the many ways of constructing new test matrices from old are:

- Similarity transformations $A \leftarrow X^{-1}AX$.
- Unitary transformations $A \leftarrow UAV$, where $U^*U = V^*V = I$.
- Kronecker products $A \leftarrow A \otimes B$ or $B \otimes A$ (for which MATLAB has a routine kron).
- Powers $A \leftarrow A^k$.

For a discussion of these techniques, and others, see [15, Chapter 2]. Techniques for obtaining a triangular, orthogonal, or symmetric positive definite matrix that is related to a given matrix include

- Bandwidth reduction using unitary transformations (see toolbox routine bandred).
- LU, Cholesky, QR and polar decompositions (see lu, chol, qr and, from the toolbox, cholp, ge, gecp and poldec.)

See [14] for details of these techniques.

Another way to generate a new matrix is to perturb an existing one. One approach is to add a random perturbation. Another is to round the matrix elements to a certain number of binary places; this can be done using the toolbox routine **chop**.

Our programming style is as follows. Each M-file foo begins with comment lines that are displayed when the user types help foo. The first comment line, the H1 line, is a self-contained statement of the purpose of the routine; the H1 lines are searched and displayed by MATLAB's lookfor command (e.g., lookfor toeplitz). Any further comments and references follow a blank line and so are not displayed by help. As far as possible, every routine sets default values for any arguments that are not specified. In particular, for most test matrix routines testmat, A = testmat(n) is a valid way to generate an $n \times n$ matrix. In general we have strived for

conciseness, modularity, speed, and minimal use of temporary storage in our MATLAB codes. Hence, where possible, we used matrix or vector constructs instead of **for** loops and have used calls to existing M-files.

Some of those matrices that are banded with a small bandwidth are given the sparse storage format, to allow large matrices to be generated. The full function can be used to convert to non-sparse storage (e.g., A = full(tridiag(32))). We check for errors in parameters in some, but not all, cases. A few of the test matrix routines do not properly handle the dimension n = 1 (for example, they halt with an error, or return an empty matrix). We decided not to add extra code for this case, since the routines are unlikely to be called with n = 1.

Tables 5.1 and 5.2 provide a summary of the properties of the test matrices. The column headings have the following meanings:

Inverse: the inverse of the matrix is known explicitly.

Ill-cond: the matrix is ill-conditioned for some values of the parameters.

Rank: the matrix is rank-deficient for some values of the parameters (we exclude "trivial" examples such as **vand**, which is singular if its vector argument contains repeated points). Note that there are some matrices that are mathematically rank-deficient but behave as ill-conditioned full rank matrices in the presence of rounding errors; these are listed only as rank-deficient (for example, chebspec).

Symm: the matrix is symmetric for some values of the parameters.

Pos Def: the matrix is symmetric positive definite for some values of the parameters.

- **Orth:** the matrix is orthogonal, or a diagonal scaling of an orthogonal matrix, for some values of the parameters.
- **Eig:** something is known about the eigensystem (or the singular values), ranging from bounds or qualitative knowledge of the eigenvalues to explicit formulas for some or all eigenvalues and eigenvectors.

We summarise further interesting properties possessed by some of the matrices. Recall that A is a Hankel matrix if the anti-diagonals are constant $(a_{ij} = r_{i+j})$, idempotent if $A^2 = A$, normal if $A^*A = AA^*$ (or, equivalently, A is unitarily diagonalizable), nilpotent if $A^k = 0$ for some k, involutary if $A^2 = I$, totally positive (nonnegative) if the determinant of every submatrix is positive (nonnegative), and a Toeplitz matrix if the diagonals are constant $(a_{ij} = r_{j-i})$. A totally positive matrix has distinct, real and positive eigenvalues and its *i*th eigenvector (corresponding to the *i*th largest eigenvalue) has exactly i - 1 sign changes [12, Theorem 13, p. 105]; this property is important in testing regularization algorithms [16], [17]. See [28] for further details of these matrix properties.

defective: chebspec, gallery, gear, jordbloc, triw Hankel: dingdong, hilb, ipjfact Hessenberg: chow, frank, grcar, ohess, randsvd idempotent: invol involutary: invol, orthog, pascal normal (but not symmetric or orthogonal): circul

Matrix	Inverse	Ill-cond	Rank	Symm	Pos Def	Orth	Eig
augment		\checkmark					
cauchy				\checkmark			
chebspec							\checkmark
chebvand							
chow			\sim				\checkmark
circul				\checkmark	\checkmark		\checkmark
clement	\checkmark			\checkmark			\checkmark
compan	\checkmark						\checkmark
condex		\checkmark					
cycol			\sim				
dingdong				\checkmark			\checkmark
dorr							
dramadah							
fiedler	\checkmark			\checkmark			\checkmark
forsythe	\checkmark	\checkmark					\sim
frank		\checkmark					\checkmark
gallery	\checkmark		\checkmark	\checkmark	\checkmark		\checkmark
gearm							
gfpp	\checkmark	\checkmark					
grcar							
hadamard	\checkmark						
hanowa							
hilb							
invhess				\checkmark			
invol				,			
ipjfact				\checkmark			
jordbloc							\checkmark
kahan			\checkmark		,		
kms	\checkmark			\checkmark	\checkmark		
krylov							

Table 5.1: Properties of the test matrices, A–K.

Matrix	Inverse	Ill-cond	Rank	Symm	Pos Def	Orth	Eig
lauchli							
lehmer					\checkmark		
lesp							\checkmark
lotkin	\checkmark	\checkmark					\checkmark
minij	\checkmark				\checkmark		\checkmark
moler	\checkmark	\checkmark					
neumann			\checkmark				\checkmark
ohess	\checkmark					\checkmark	\checkmark
orthog	\checkmark					\checkmark	\checkmark
parter							
pascal	\checkmark	\checkmark			\checkmark		\checkmark
pdtoep			\checkmark				
pei	\checkmark						\checkmark
pentoep		\checkmark	\checkmark				
poisson	\checkmark						
prolate		\checkmark			\checkmark		\checkmark
rando	,	,				,	
randsvd	\checkmark	\checkmark			\checkmark	\checkmark	,
redheff							
riemann		/					
rschur	,	\checkmark					
smoke		,	,	,	,		\bigvee
tridiag		\bigvee	\checkmark	\bigvee	\checkmark		\checkmark
triw	\bigvee	\bigvee					
vand	\checkmark	\checkmark					/
wathen		,		\bigvee			
wilk		\checkmark		\checkmark	\checkmark		\checkmark

Table 5.2: Properties of the test matrices, L–Z.

nilpotent: chebspec, gallery
rectangular: chebvand, cycol, kahan, krylov, lauchli, rando, randsvd, triw,
vand
Toeplitz: chow, dramadah, grcar, kms, parter, pentoep, prolate
totally positive or totally nonnegative: cauchy¹, hilb, lehmer, pascal, vand²
tridiagonal: clement, dorr, gallery, lesp, randsvd, tridiag, wilk
inverse of a tridiagonal matrix: kms, lehmer, minij
triangular: dramadah, jordbloc, kahan, pascal, triw

Finally, we note that several of the test matrices are related to those supplied with MAT-LAB. The functions hadamard and pascal were in the first release of the toolbox and were subsequently included by The MathWorks in the MATLAB distribution. The toolbox version of hadamard is the same as the one in MATLAB 4.2 except for the addition of an H1 line, whereas the toolbox version of pascal contains more informative comment lines than the MATLAB 4.2 version and produces a different pascal(n,2) matrix³ (but one that is still a cube root of the identity). The toolbox routine compan is more versatile than the MATLAB 4.2 version. Similarly, the toolbox routine vand is more versatile than MATLAB 4.2's vander. The toolbox version of hilb is coded differently and contains more informative comments than the one in MATLAB 4.2. The toolbox routine augment is similar to MATLAB 4.2's spaugment, but produces a non-sparse matrix instead of a sparse one. The toolbox function cond supports the 1, 2, ∞ and Frobenius norms, whereas MATLAB 4.2's cond supports only the 2-norm.

6 Visualization

The toolbox contains five routines for visualizing matrices. The routines can give insight into the properties of a matrix that is not easy to obtain by looking at the numerical entries. They also provide an easy way to generate pretty pictures!

The routine **see** displays a figure with four subplots (strictly speaking four "axes", in MAT-LAB terminology) in the format

mesh(A)	<pre>mesh(pinv(A))</pre>
<pre>semilogy(svd(A))</pre>	fv(A)

An example for the **chebvand** matrix is given in Figure 6.1. MATLAB's **mesh** command plots a three-dimensional, coloured, wire-frame surface, by regarding the entries of a matrix as specifying heights above a plane. We use axis('ij'), so that the coordinate system for the plot matches the (i, j) matrix element numbering. pinv(A) is the Moore-Penrose pseudo-inverse A^+ of A, which is the usual inverse when A is square and nonsingular. semilogy(svd(A)) plots the singular values of A (ordered in decreasing size) on a logarithmic scale; the singular values are denoted by circles, which are joined by a solid line to emphasise the shape of the distribution. From Figure 6.1 we can see that chebvand(8) has a 2-norm condition number of about 10^5 and that the largest elements of its inverse are in the lower triangle. For a sparse MATLAB matrix, see simply displays a spy plot, which shows the sparsity pattern of the matrix. The user could,

¹cauchy (x,y) is totally positive if $0 < x_1 < \cdots < x_n$ and $0 < y_1 < \cdots < y_n$ [39, p. 295].

²vand(p) is totally positive if the p_i satisfy $0 < p_1 < \cdots < p_n$ [12, p. 99].

³The new pascal(n,2) is generated by a call to rot90 and is "reverse upper triangular" instead of "reverse lower triangular" as in the MATLAB 4.2 version.

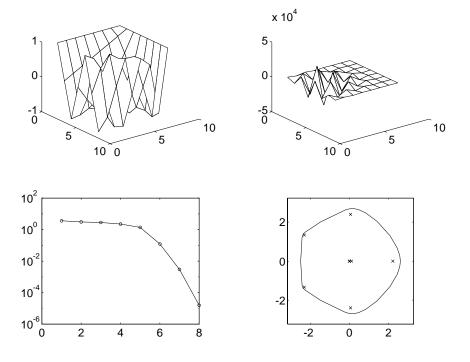


Figure 6.1: see(chebvand(8)).

of course, try see(full(A)) for a sparse matrix, but for large dimensions the storage and time required would be prohibitive. Figure 6.2 displays the result of applying see to the Wathen matrix—a symmetric positive definite sparse matrix that comes from a finite element problem.

The routine fv plots the field of values of a square matrix $A \in \mathbf{C}^{n \times n}$ (also called the numerical range), which is the set of all Rayleigh quotients,

$$\left\{ \; \frac{x^*Ax}{x^*x} : 0 \neq x \, \in {\mathbf C}^n \; \right\} \, ; \qquad$$

the eigenvalues of A are plotted as crosses. The field of values is a convex set that contains the eigenvalues. It is the convex hull of the eigenvalues when A is a normal matrix. If A is Hermitian, the field of values is just a segment of the real line. For non-Hermitian A the field of values is usually two-dimensional and its shape and size gives some feel for the behaviour of the matrix. Trefethen [41] notes that the field of values is the largest reasonable answer to the question "Where in \mathbf{C} does a matrix A 'live'?" and the spectrum is the smallest reasonable answer.

Some examples of field of values plots are given in Figure 6.3. The circul matrix is normal, hence its field of values is the convex hull of the eigenvalues. For an example of how the field of values gives insight into the problem of finding a nearest normal matrix see [35]. An excellent reference for the theory of the field of values is [29, Chapter 1].

The routine gersh plots the Gershgorin disks for an $A \in \mathbb{C}^{n \times n}$, which are the *n* disks

$$D_{i} = \{ z \in \mathbf{C} : |z - a_{ii}| \le \sum_{\substack{j=1\\j \neq i}}^{n} |a_{ij}| \}$$

in the complex plane. Gershgorin's theorem tells us that the eigenvalues of A lie in the union of the disks, and an extension of the theorem states that if k disks form a connected region that is isolated from the other disks, then there are precisely k eigenvalues in this region. Thus the size of the disks gives a feel for how nearly diagonal A is, and their locations give information

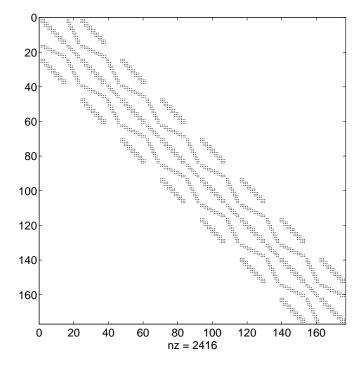


Figure 6.2: see(wathen(7,7)).

on where the eigenvalues lie in the complex plane. Four examples of Gershgorin disk plots are given in Figure 6.4; Gershgorin's theorem provides nontrivial information only for the third matrix, ipjfact(8,1).

The last two routines, ps and pscont, are concerned with pseudospectra. The ϵ -pseudospectrum of a matrix $A \in \mathbb{C}^{n \times n}$ is defined, for a given $\epsilon > 0$, to be the set

$$\Lambda_{\epsilon}(A) = \{ z : z \text{ is an eigenvalue of } A + E \text{ for some } E \text{ with } \|E\|_2 \le \epsilon \}.$$

In other words, it is the set of all complex numbers that are eigenvalues of A + E for some perturbation E of 2-norm at most ϵ . For a normal matrix A the ϵ -pseudospectrum is the union of the balls of radius ϵ around the eigenvalues of A. For nonnormal matrices the ϵ pseudospectrum can take a wide variety of shapes and sizes, depending on the matrix and how nonnormal it is. Pseudospectra play an important role in many numerical problems. For full details see the work of Trefethen—in particular, [40] and [41].

The routine **ps** plots an approximation to the ϵ -pseudospectrum $\Lambda_{\epsilon}(A)$, which it obtains by computing the eigenvalues of a given number of random perturbations of A. The eigenvalues are plotted as crosses and the pseudo-eigenvalues as dots. Arguments to **ps** control the number and type of perturbations. Figure 6.5 gives four examples of 10^{-3} -pseudospectra, all of which involve the pentadiagonal Toeplitz matrix **pentoep**.

Another characterization of $\Lambda_{\epsilon}(A)$, in terms of the resolvent $(zI - A)^{-1}$, is

$$\Lambda_{\epsilon}(A) = \{ z : \| (zI - A)^{-1} \|_{2} \ge \epsilon^{-1} \}.$$

An alternative way of viewing the pseudospectrum is to plot the function

$$f(z) = \|(zI - A)^{-1}\|_2^{-1} = \sigma_{\min}(zI - A)$$

over the complex plane, where σ_{\min} denotes the smallest singular value [41]. The routine pscont plots $\log_{10} f(z)^{-1}$ and offers several ways to view the surface: by its contour lines alone, or as

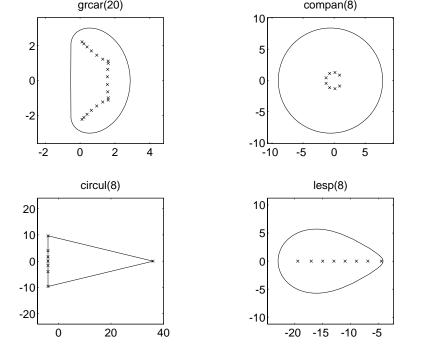


Figure 6.3: Fields of values (fv).

a coloured surface plot in two or three dimensions, with or without contour lines. (The twodimensional plot is the view from directly above the surface.) Two different pscont views of the pseudospectra of the triangular matrix triw(11) are given in Figures 6.6 and 6.7. Since all the eigenvalues of this matrix are equal to 1, there is a single point where the resolvent is unbounded in norm—this is the "bottomless pit" in the pictures. The spike in Figure 6.7 should be infinitely deep; since pscont evaluates f(z) on a finite grid, the spike has a finite depth dependent on the grid spacing. Also because of the grid spacing chosen, the contours are a little jagged. Various aspects of the plots can be changed from the MATLAB command line upon return from pscont; for example, the colour map (colormap), the shading (shading), and the viewing angle (view). For Figure 6.6 we set shading interp and colormap copper.

Both pseudospectrum routines are computationally intensive, so the defaults for the arguments are chosen to produce a result in a reasonable time (under 20 seconds on a SPARC-2 processor or equivalent); for plots that reveal reasonable detail it is usually necessary to override the defaults.

7 Direct Search Optimization

The toolbox contains three multivariate direct search maximization routines mdsmax, adsmax and nmsmax, together with a demonstration function fdemo on which to try them. The routines are competitors to fmins, which is supplied with MATLAB (but fmins minimizes rather than maximizes). nmsmax is actually a modified version of fmins with the same interface as mdsmax and adsmax.

mdsmax, adsmax and nmsmax are direct search methods (as is fmins), that is, they attempt to maximize a real function f of a vector argument x using function values only. mdsmax uses the multidirectional search method, adsmax uses the method of alternating directions, and nmsmax uses the Nelder-Mead simplex method. In general, mdsmax and nmsmax can be expected to perform better than adsmax since they use a more sophisticated method.

These routines were developed during the work described in [23].

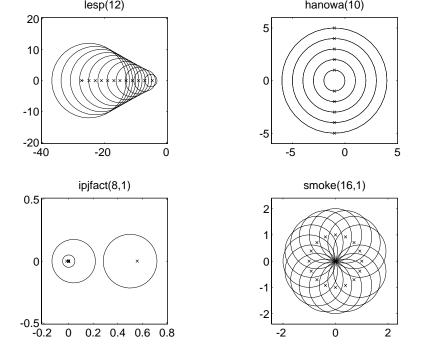


Figure 6.4: Gershgorin disks (gersh).

Note: These routines, like fmins, are not competitive with more sophisticated methods such as (quasi-)Newton methods when applied to smooth problems. They are at their best when applied to non-smooth problems such as the one in the example below.

The routines are fully documented in their leading comment lines, but it is appropriate to add here a few comments about the format of the output and the use of the **savit** argument.

mdsmax produces output to the screen (this can be suppressed by setting the input argument stopit(5) = 0). The output is illustrated by

Iter. 10, inner = 2, size = -4, nf = 401, f = 4.7183e+001 (51.0%)

The means that on the tenth iteration, two inner iterations were required, and at the end of the iteration the simplex edges were 2^{-4} times the length of those of the initial simplex. Further, **nf** is the total number of function evaluations so far, **f** is the current highest function value, and the percentage increase in function value over the tenth iteration is 51%.

The output produced by **adsmax** is similar to that of **mdsmax** and is illustrated by the following extract from the start of the second outer iteration:

Iter 2 (nf = 146) Comp. = 1, steps = 12, f = 1.5607e+000 (0.4%)

Comp denotes the component of x being varied on the current stage and steps is the number of steps in the crude line search for this stage.

The output from **nmsmax** is also similar to that from **mdsmax**, but only iterations on which an increase in the function value is achieved are reported.

In all three routines, if a non-empty fourth input argument string **savit** is present then at the end of each iteration the following "snapshot" is written to the file specified by **savit**: the largest function value found so far, **fmax**, the point at which it is achieved, **x**, and the total number of function evaluations, **nf**. This option enables the user to abort an optimization, load and examine **x**, **fmax** and **nf** using MATLAB's **load** command, and then possibly restart the optimization at **x**.

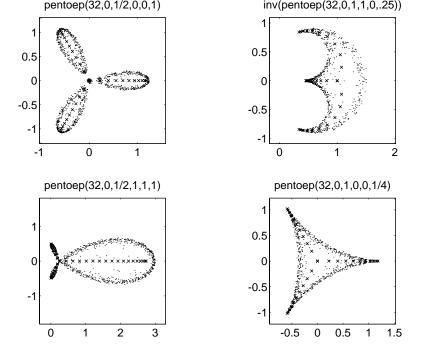


Figure 6.5: Pseudospectra (ps).

One further point worth mentioning is that mdsmax, adsmax and nmsmax always call the function f to be maximized with an argument of the same dimensions (or shape) as the starting value x0. Similarly, the output argument x and the variable x in savit saves have the same shape as x0. This feature is very convenient when f is a function of a matrix, as in the example below.

To facilitate a quick test of the routines the toolbox includes a function fdemo, which takes a square matrix argument A and evaluates the ratio of rcond(A) to the exact 1-norm condition number of the matrix A. (rcond is MATLAB's built-in condition estimator.) Making fdemo large corresponds to finding a matrix where rcond returns a poor condition number estimate.

Here is an extract from output produced by MATLAB 4.2b on a 486DX PC; similar output should be obtained on other machines (a machine that uses IEEE arithmetic will probably produce identical results). In this example MDSMAX rapidly achieves a function value of over 100, but ADSMAX and NMSMAX make only slow progress and terminate when the default convergence tests are satisfied.

```
>> A = hilb(5); % Starting matrix.
>> B = mdsmax('fdemo', A);
```

```
f(x0) = 1.3596e+000
```

Iter.	1,	inner =	0,	size =	0,	nf = 26,	f = 1.3648e+000 (0.4%)	
Iter.	2,	inner =	1,	size =	1,	nf = 76,	f = 1.4493e+000 (6.2%)	
Iter.	З,	inner =	1,	size =	1,	nf = 126,	f = 1.4954e+000 (3.2%)	
Iter.	4,	inner =	1,	size =	2,	nf = 176,	f = 1.5935e+000 (6.6%)	
Iter.	5,	inner =	1,	size =	2,	nf = 226,	f = 1.7589e+000 (10.4%))
Iter.	6,	inner =	1,	size =	2,	nf = 276,	f = 3.7883e+000 (115.4%	()
Iter.	7,	inner =	1,	size =	З,	nf = 326,	f = 3.1601e+001 (734.2%	()
Iter.	8,	inner =	1,	size =	4,	nf = 376,	f = 5.3514e+001 (69.3%))
Iter.	9,	inner =	2,	size =	З,	nf = 476,	f = 5.3888e+001 (0.7%)	

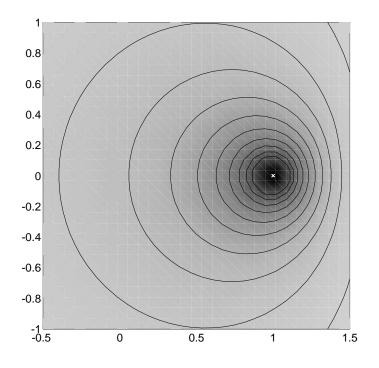


Figure 6.6: pscont(triw(11), 0, 30, [-0.5 1.5 -1 1]).

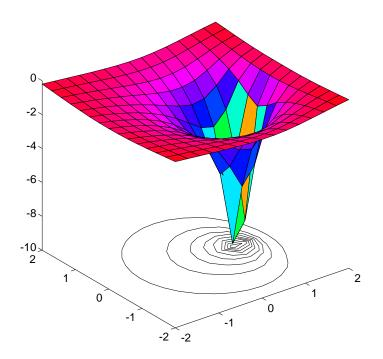


Figure 6.7: pscont(triw(11), 2, 15, [-2 2 -2 2]).

```
Iter. 10,
          inner = 1, size = 3, nf = 526, f = 9.9432e+001 (84.5%)
Iter. 11,
          inner = 3, size = 1, nf = 676, f = 1.0414e+002 (4.7%)
Iter. 12, inner = 1, size = 0, nf = 726, f = 1.0462e+002 (0.5%)
Iter. 13, inner = 1, size = -1, nf = 776, f = 1.0579e+002
                                                           (1.1\%)
Iter. 14, inner = 1, size = 0, nf = 826, f = 1.0872e+002
                                                           (2.8%)
Iter. 15, inner = 1, size = 0, nf = 876, f = 1.0981e+002 (1.0%)
Iter. 16, inner = 1, size = -1, nf = 926, f = 1.1082e+002 (0.9%)
Iter. 17, inner = 1, size = -1, nf = 976, f = 1.1238e+002 (1.4\%)
Iter. 18, inner = 1, size = -1, nf = 1026, f = 1.1334e+002 (0.9%)
Iter. 19, inner = 1, size = -1, nf = 1076, f = 1.1389e+002 (0.5%)
Iter. 20, inner = 1, size = -1, nf = 1126, f = 1.1470e+002 (0.7%)
Iter. 21, inner = 1, size = -1, nf = 1176, f = 1.1773e+002 (2.6%)
Iter. 22, inner = 1, size = 0, nf = 1226, f = 1.2174e+002 (3.4%)
Iter. 23, inner = 1, size = -1, nf = 1276, f = 1.2317e+002 (1.2\%)
Iter. 24, inner = 1, size = 0, nf = 1326, f = 1.2682e+002 (3.0%)
Iter. 25, inner = 2, size = -1, nf = 1426, f = 1.2794e+002 (0.9%)
Iter. 26, inner = 1, size = -2, nf = 1476, f = 1.2830e+002 (0.3\%)
Iter. 27, inner = 1, size = -1, nf = 1526, f = 1.3185e+002 (2.8%)
Iter. 28, inner = 1, size = -1, nf = 1576, f = 1.3553e+002 (2.8%)
Iter. 29, inner = 2, size = -3, nf = 1676, f = 1.3665e+002 (0.8\%)
Iter. 30, inner = 2, size = -4, nf = 1776, f = 1.3749e+002 (0.6\%)
Iter. 31, inner = 1, size = -5, nf = 1826, f = 1.3761e+002 (0.1\%)
Iter. 32, inner = 1, size = -4, nf = 1876, f = 1.3833e+002 (0.5%)
Iter. 33, inner = 1, size = -5, nf = 1926, f = 1.3852e+002 (0.1\%)
Simplex size 5.7156e-004 <= 1.0000e-003...quitting
>> format short e, format compact
>> B
В =
  3.4019e+000 2.0181e+000 7.5303e+000 1.7681e+000 -3.5852e+000
-6.8208e+000 1.8514e+000 1.7681e+000 1.7181e+000 1.6847e+000
-6.2348e-001 1.7681e+000 1.6960e+000 1.6847e+000 -1.1421e+001
 3.2707e+000 1.7181e+000 1.6847e+000 1.6609e+000 1.6431e+000
 3.2477e+001 1.6847e+000 1.8156e+000 1.6431e+000 1.6292e+000
>> % Confirm that the returned B defines a matrix where RCOND does badly.
>> [1/rcond(B) cond(B,1) rcond(B)*cond(B,1)]
ans =
  1.4329e+001 1.9849e+003 1.3852e+002
>> B = adsmax('fdemo', A);
f(x0) = 1.3596e+000
Iter 1 (nf = 1)
Comp. = 1, steps = 10, f = 1.3609e+000 (0.1%)
Comp. = 2, steps = 2, f = 1.3609e+000 (0.0%)
Comp. = 3, steps = 0, f = 1.3609e+000 (0.0%)
Comp. = 4, steps = 0, f = 1.3609e+000 (0.0%)
```

Comp.	=	5,	steps =	Ο,	f =	1.3609e+000	(0.0%)
Comp.	=	6,	steps =	8,	f =	1.3617e+000	(0.1%)
Comp.	=	7,	steps =	1,	f =	1.3617e+000	(0.0%)
Comp.	=	8,	steps =	Ο,	f =	1.3617e+000	(0.0%)
Comp.	=	9,	steps =	Ο,	f =	1.3617e+000	(0.0%)
Comp.	=	10,	steps =	Ο,	f =	1.3617e+000	(0.0%)
Comp.	=	11,	steps =	7,	f =	1.3618e+000	(0.0%)
Comp.	=	12,	steps =	2,	f =	1.3618e+000	(0.0%)
Comp.	=	13,	steps =	Ο,	f =	1.3618e+000	(0.0%)
Comp.	=	14,	steps =	Ο,	f =	1.3618e+000	(0.0%)
Comp.	=	15,	steps =	Ο,	f =	1.3618e+000	(0.0%)
Comp.	=	16,	steps =	10,	f =	1.3944e+000	(2.4%)
Comp.		17,	steps =	5,	f =	1.4223e+000	(2.0%)
Comp.		18,	steps =	2,	f =	1.4395e+000	(1.2%)
Comp.	=		steps =	7,	f =	2.2811e+000	(58.5 %)
Comp.	=	20,	steps =	2,		2.3077e+000	(1.2%)
Comp.	=	21,	steps =	4,		2.3166e+000	(0.4%)
Comp.		22,	steps =	0,		2.3166e+000	(0.0%)
Comp.	=		steps =	0,		2.3166e+000	(0.0%)
Comp.		24,	steps =	5,		2.5066e+000	(8.2%)
Comp.	=		steps =	0,		2.5066e+000	(0.0%)
Iter	2	(nf	= 108)	-,			(- · · // /
		•	,				
Iter	7	(nf	= 394)				
Comp.	=	1,	steps =	Ο,	f =	4.5918e+000	(0.0%)
Comp.	=	2,	steps =	0,		4.5918e+000	(0.0%)
Comp.	=	З,	steps =	0,		4.5918e+000	(0.0%)
Comp.	=	4,	steps =	1,	f =	4.5936e+000	(0.0%)
Comp.	=	5,	steps =	0,	f =	4.5936e+000	(0.0%)
Comp.	=	6,	steps =	Ο,	f =	4.5936e+000	(0.0%)
Comp.	=	7,	steps =	0,	f =	4.5936e+000	(0.0%)
Comp.	=	8,	steps =	Ο,	f =	4.5936e+000	(0.0%)
Comp.	=	9,	steps =	Ο,	f =	4.5936e+000	(0.0%)
Comp.		10,	steps =	Ο,	f =	4.5936e+000	(0.0%)
Comp.			steps =	Ο,	f =	4.5936e+000	(0.0%)
Comp.		12,	steps =	0,		4.5936e+000	(0.0%)
Comp.		13,	steps =	Ο,	f =	4.5936e+000	(0.0%)
Comp.			steps =	Ο,	f =	4.5936e+000	(0.0%)
Comp.			steps =	Ο,	f =	4.5936e+000	(0.0%)
Comp.			steps =	0,		4.5936e+000	(0.0%)
Comp.			steps =	Ο,	f =	4.5936e+000	(0.0%)
Comp.	=	18,	steps =	Ο,	f =	4.5936e+000	(0.0%)
Comp.		19,	steps =	0,	f =	4.5936e+000	(0.0%)
Comp.		20,	steps =	0,		4.5936e+000	(0.0%)
Comp.			steps =	0,		4.5936e+000	(0.0%)
Comp.			steps =	0,		4.5936e+000	(0.0%)
Comp.			steps =	ο,		4.5936e+000	(0.0%)
Comp.			=			4.5936e+000	(0.0%)
Comp.			-			4.5936e+000	(0.0%)
-			-			.quitting	
				0.		· 0	

```
>> B = nmsmax('fdemo', A);
f(x0) = 1.3596e+000
           how = initial
                                         f = 1.3648e+000
                                                           (0.4\%)
Iter.
       1,
                             nf =
                                   26,
                                                           (5.0%)
Iter.
       2,
           how = shrink.
                             nf =
                                  53.
                                         f = 1.4331e+000
Iter. 10,
           how = shrink,
                             nf = 141,
                                         f = 1.4421e+000
                                                           (0.6\%)
Iter. 11,
           how = shrink,
                             nf = 168,
                                        f = 1.5257e+000
                                                           (5.8\%)
Iter. 12,
           how = shrink,
                             nf = 195,
                                         f = 1.6796e+000
                                                           (10.1%)
                             nf = 200,
                                        f = 1.7651e+000
Iter. 16,
           how = contract,
                                                           (5.1\%)
                             nf = 205,
                                        f = 1.8961e+000
                                                           (7.4%)
Iter. 20,
           how = contract,
                                         f = 1.9934e+000
Iter. 35,
           how = shrink,
                             nf = 277,
                                                           (5.1\%)
Iter. 36,
           how = reflect,
                                        f = 2.0306e+000
                                                           (1.9\%)
                             nf = 279,
Iter. 37,
           how = reflect,
                             nf = 281, f = 2.0734e+000
                                                           (2.1\%)
Iter. 56,
           how = shrink,
                                        f = 2.1540e+000
                                                           (3.9\%)
                             nf = 331,
Simplex size 6.5338e-004 <= 1.0000e-003...quitting
```

For more on the use of direct search in "automatic error analyis" see [23] or [26, Ch. 24].

8 Miscellaneous Routines

In addition to the test matrices and visualization routines, the Test Matrix Toolbox provides several routines that can be used to manipulate matrices or compute matrix functions or decompositions.

The decomposition functions offered are as follows.

• cgs and mgs apply the classical and modified Gram-Schmidt methods, respectively, to a matrix $A \in \mathbb{C}^{m \times n}$ of full rank n, to produce the factorization A = QR, where $Q \in \mathbb{C}^{m \times n}$ has orthonormal columns and $R \in \mathbb{C}^{n \times n}$ is upper triangular. The methods are identical in exact arithmetic but produce different results in the presence of rounding errors [26].

• cholp computes the Cholesky factorization with pivoting $\Pi^T A \Pi = R^* R$ of a Hermitian positive semi-definite matrix $A \in \mathbb{C}^{n \times n}$. Here, R is upper triangular with nonnegative diagonal elements and Π is a permutation matrix chosen to permute the largest diagonal element to the pivot position at each stage of the reduction (see [14, Section 4.2.9]). For the usual Cholesky factorization, as computed by chol, Π is the identity. Whereas chol can break down when presented with a Hermitian positive semi-definite matrix that is singular, cholp will always succeed.

• cod computes the complete orthogonal decomposition of a rank r matrix $A \in \mathbb{C}^{m \times n}$,

$$A = U \begin{bmatrix} R & 0\\ 0 & 0 \end{bmatrix} V,$$

where $R \in \mathbb{C}^{r \times r}$ is upper triangular and $U \in \mathbb{C}^{m \times m}$ and $V \in \mathbb{C}^{n \times n}$ are unitary. The criterion used to define the numerical rank is a simple one based on the diagonal elements of the upper triangular matrix from the QR factorization with column pivoting. The complete orthogonal decomposition is an important tool in rank-deficient least squares problems [14, Sec. 5.5.2], [37].

• diagpiv implements the diagonal pivoting factorization with partial pivoting of a symmetric matrix A. It produces the factorization $PAP^T = LDL^T$, where P is a permutation, L is unit lower triangular, and D is block diagonal with 1×1 and 2×2 diagonal blocks. The Bunch-Kaufman partial pivoting strategy is used [4].

• ge implements Gaussian elimination without pivoting. This routine is similar to lu, except that no row interchanges are done. Thus the routine computes, if possible, the LU factorization

A = LU of $A \in \mathbb{C}^{n \times n}$. The routine is of pedagogical interest, but also of practical interest because there are certain classes of Ax = b problem where a more accurate solution is obtained from LU factorization when there are no row or column interchanges [20], [26].

• gecp implements Gaussian elimination with complete pivoting. Thus it computes the factorization PAQ = LU of $A \in \mathbb{C}^{n \times n}$, where P and Q are permutation matrices and L and U are lower and upper triangular, respectively. At the kth stage of the reduction of A to triangular form, row and column interchanges are used to bring the element of largest absolute value in the active submatrix to the pivot position (k, k) [14, Sec. 3.4.8].

• gj implements Gauss-Jordan elimination for solving a nonsingular linear system Ax = b.

• poldec computes the polar decomposition $A = UH \in \mathbb{C}^{m \times n}$, where $H \in \mathbb{C}^{n \times n}$ is Hermitian positive semi-definite and $U \in \mathbb{C}^{m \times n}$ has orthonormal columns or rows, according as $m \ge n$ or $m \le n$. The polar decomposition is a generalization of the polar representation $z = re^{i\theta}$ for complex numbers. The factor U has the property that when $m \ge n$ it is the nearest matrix with orthonormal columns to A for both the 2-norm and the Frobenius norm:

$$||A - U|| = \min\{ ||A - Q|| : Q^*Q = I, Q \in \mathbf{C}^{m \times n} \}.$$

For more details see [18] or [28].

• signm computes the matrix sign decomposition $A = SN \in \mathbb{C}^{n \times n}$, where S = sign(A) is the matrix sign function [25]. If A has the Jordan canonical form

$$A = XJX^{-1} = X \begin{bmatrix} J_1 & 0\\ 0 & J_2 \end{bmatrix} X^{-1},$$

where the eigenvalues of J_1 lie in the open left half-plane and those of J_2 lie in the open right half-plane, then

$$\operatorname{sign}(A) = X \begin{bmatrix} -I & 0\\ 0 & I \end{bmatrix} X^{-1}.$$

(The sign function is not defined if A has any pure imaginary eigenvalues). The matrix sign function has several applications and is the subject of much recent research; see [25] for details and further references. Since $\operatorname{sign}(A)^2 = I$, signm provides one way to generate involutary matrices.

The toolbox contains further miscellaneous routines, including the following ones.

bandred: bandwidth reduction by unitary transformation (called by randsvd).

comp: forms comparison matrices.

- cond: generalizes the cond function supplied with MATLAB 4.0 to work with the 1, ∞ and Frobenius norms (for square matrices) as well as the 2-norm.
- qmult: Premultiplies a matrix by a random real orthogonal matrix from the Haar distribution (called by randsvd).
- seqa, seqm: form additive or multiplicative sequences.
- sparsify: randomly sets elements of a matrix to zero.
- pnorm: estimates the *p*-norm of a matrix for $1 \le p \le \infty$ (MATLAB's norm works only for $p = 1, 2, \infty, \text{'fro'}$).

eigsens: evaluates the Wilkinson condition numbers for the eigenvalues of a matrix.

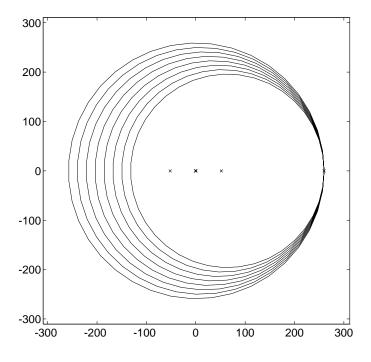


Figure 9.1: Gershgorin disks for magic(8).

9 Examples

In this section we give examples of the use of the toolbox and explain some of the interesting properties of magic squares and the Frank matrix.

9.1 Magic Squares

1.5000

2.0000

In the winter 1993 MathWorks Newsletter, Moler described some of the fascinating properties of magic squares, as embodied in MATLAB's magic function [32]. Some further properties can be illustrated with the aid of the toolbox. Recall that a magic square is an $n \times n$ matrix containing the integers from 1 to n^2 whose row and column sums are all the same. Let μ_n denote the magic sum of magic(n) (thus, $\mu_n = n(n^2 + 1)/2$).

Moler pointed out that the largest singular value of A = magic(n) (namely $\max(\text{svd}(A))$) is μ_n , but left the proof as an exercise. The largest singular value of A is its 2-norm, so the problem is to prove that $||A||_2 = \mu_n$. This leads naturally to the question of what is the *p*-norm of a magic square, for any p between 1 and ∞ . The Hölder *p*-norm of an $m \times n$ matrix A is defined by

$$\|A\|_{p} = \max_{x \neq 0} \frac{\|Ax\|_{p}}{\|x\|_{p}},$$
(9.1)

where $p \ge 1$ and $||x||_p = (\sum_{i=1}^n |x_i|^p)^{1/p}$. We can investigate the *p*-norm of a magic square using the toolbox function **pnorm**, which computes an *estimate* of $||A||_p$ using a generalization of the power method.

23

```
for p = [1 1.5 2 exp(1) pi 10 inf]
    fprintf(' %9.4f %9.4f\n', p, pnorm(magic(10),p))
end
    1.0000 505.0000
```

504.9968

504.9968

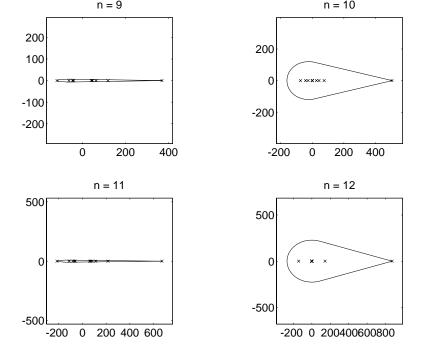


Figure 9.2: Field of values for magic(n).

2.7183	504.9971
3.1416	504.9997
10.0000	504.9988
Inf	505.0000

All the *p*-norms in this example are very close to $\mu_{10} = 505$. Since the default convergence tolerance for **pnorm** is 10^{-4} , the exact *p*-norms could all be 505, as far as we can tell from the estimates. In fact, $||A||_p \equiv \mu_n$ for all $1 \leq p \leq \infty$. The proof relies on the convexity of the *p*-norm, which yields the inequality (see, [22], for example)

$$||A||_{p} \le ||A||_{1}^{1/p} ||A||_{\infty}^{1-1/p}.$$

(This inequality is well-known for p = 2.) For a magic square, $||A||_1 = ||A||_{\infty} = \mu_n$, so the inequality gives $||A||_p \leq \mu_n$. But by taking x in (9.1) to be the vector of all ones, we see that $||A||_p \geq \mu_n$, and so it follows that $||A||_p = \mu_n$. This result is actually a special case of an apparently little-known 1962 result of Stoer and Witzgall, which says that the norm of a doubly stochastic matrix is 1 for any norm subordinate to a permutation-invariant absolute vector norm [38].

To estimate the eigenvalues of magic(n) we can apply Gershgorin's theorem. Unfortunately, the results are not very informative because the Gershgorin disks are all approximately the same, as is clear from the structure of the matrix; see Figure 9.1.

In his article, Moler pointed out that the function magic uses different algorithms for odd n, even n divisible by 4, and even n not divisible by 4. He gave four mesh plots to illustrate the difference. Another approach is to look at the fields of values—see Figure 9.2. The plot for n = 10 reflects the fact that magic(n) has rank n/2 + 2 when n is even and not divisible by 4—there are only 6 eigenvalues away from the origin (magic(10) is diagonalizable). For n divisible by 4 the rank is only 3.

9.2 The Frank Matrix

A famous test matrix for eigensolvers is the $n \times n$ upper Hessenberg matrix F_n introduced by Frank in 1958 [11], illustrated for n = 8 by

F = frank(8)

```
F =
```

8	7	6	5	4	3	2	1
7	7	6	5	4	З	2	1
0	6	6	5	4	З	2	1
0	0	5	5	4	З	2	1
0	0	0	4	4	З	2	1
0	0	0	0	З	З	2	1
0	0	0	0	0	2	2	1
0	0	0	0	0	0	1	1

In evaluating three eigenvalue algorithms Frank found that this matrix "gives our selected procedures difficulties", and that "accuracy was lost in the smaller roots". The difficulties encountered by Frank's codes were shown by Wilkinson [44, Section 8], [45, pp. 92–93] to be caused by the inherent sensitivity of the eigenvalues to perturbations in the matrix.

The Frank matrix is interesting to analyze using MATLAB. The toolbox function **eigsens** evaluates the Wilkinson eigenvalue condition numbers, which are the reciprocals of the cosines of the angles between the left and right eigenvectors:

The output shows that the condition numbers grow, almost monotonically, as the eigenvalues decrease in size—in other words, the smallest eigenvalues are the most sensitive to perturbations in the matrix. The varying eigenvalue sensitivities can also be seen from pseudospectral plots. Figure 9.3 shows the 0.1-pseudospectrum, which shows that perturbations to F_{10} of 2-norm at most 0.1 have the greatest effect on the smallest eigenvalues. Another view is provided by Figure 9.4, for which we set colormap hot.

Further insight into the eigenvalues of F_n can be obtained by looking at its characteristic polynomial:

poly(F)

2.5575e+001 2.3393e+000

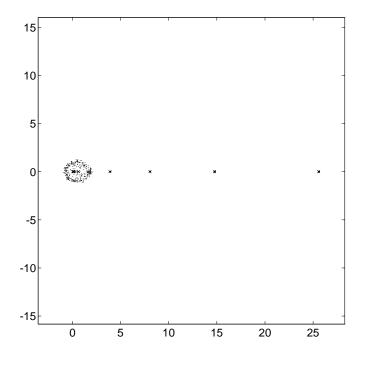


Figure 9.3: ps(frank(10), 50, 1e-1, 0, 1).

ans =

1.0e+004 * Columns 1 through 7 0.0001 -0.0055 0.1035 -0.8310 2.9505 -4.5297 2.9505 Columns 8 through 11 -0.8310 0.1035 -0.0055 0.0001

The coefficients seem to be palindromic! As a check we use the function **charpoly** from MATLAB 4's Maple Symbolic Toolbox [5] to compute the characteristic polynomial exactly:

charpoly(F)

ans =

```
1-55*x+1035*x^2-8310*x^3+29505*x^4-45297*x^5+29505*x^6-8310*x^7+1035*x^8-55*x^9+x^{-10}+29505*x^{-10}+29505*x^{-10}+29505*x^{-10}+29505*x^{-10}+29505*x^{-10}+29505*x^{-10}+29505*x^{-10}+29505*x^{-10}+29505*x^{-10}+29505*x^{-10}+29505*x^{-10}+29505*x^{-10}+29505*x^{-10}+29505*x^{-10}+29505*x^{-10}+29505*x^{-10}+29505*x^{-10}+29505*x^{-10}+29505*x^{-10}+29505*x^{-10}+29505*x^{-10}+29505*x^{-10}+29505*x^{-10}+29505*x^{-10}+29505*x^{-10}+29505*x^{-10}+29505*x^{-10}+29505*x^{-10}+29505*x^{-10}+29505*x^{-10}+29505*x^{-10}+29505*x^{-10}+29505*x^{-10}+29505*x^{-10}+29505*x^{-10}+29505*x^{-10}+29505*x^{-10}+29505*x^{-10}+29505*x^{-10}+29505*x^{-10}+29505*x^{-10}+29505*x^{-10}+29505*x^{-10}+29505*x^{-10}+29505*x^{-10}+29505*x^{-10}+29505*x^{-10}+29505*x^{-10}+29505*x^{-10}+29505*x^{-10}+29505*x^{-10}+29505*x^{-10}+29505*x^{-10}+29505*x^{-10}+29505*x^{-10}+29505*x^{-10}+29505*x^{-10}+29505*x^{-10}+29505*x^{-10}+29505*x^{-10}+29505*x^{-10}+29505*x^{-10}+29505*x^{-10}+29505*x^{-10}+29505*x^{-10}+29505*x^{-10}+29505*x^{-10}+29505*x^{-10}+29505*x^{-10}+29505*x^{-10}+29505*x^{-10}+29505*x^{-10}+29505*x^{-10}+29505*x^{-10}+29505*x^{-10}+29505*x^{-10}+29505*x^{-10}+29505*x^{-10}+29505*x^{-10}+29505*x^{-10}+29505*x^{-10}+29505*x^{-10}+29505*x^{-10}+29505*x^{-10}+29505*x^{-10}+29505*x^{-10}+29505*x^{-10}+29505*x^{-10}+29505*x^{-10}+29505*x^{-10}+29505*x^{-10}+29505*x^{-10}+29505*x^{-10}+29505*x^{-10}+29505*x^{-10}+29505*x^{-10}+29505*x^{-10}+29505*x^{-10}+29505*x^{-10}+29505*x^{-10}+29505*x^{-10}+29505*x^{-10}+29505*x^{-10}+29505*x^{-10}+29505*x^{-10}+29505*x^{-10}+29505*x^{-10}+29505*x^{-10}+29505*x^{-10}+29505*x^{-10}+29505*x^{-10}+29505*x^{-10}+29505*x^{-10}+29505*x^{-10}+29505*x^{-10}+29505*x^{-10}+29505*x^{-10}+29505*x^{-10}+29505*x^{-10}+29505*x^{-10}+29505*x^{-10}+29505*x^{-10}+29505*x^{-10}+29505*x^{-10}+29505*x^{-10}+29505*x^{-10}+29505*x^{-10}+29505*x^{-10}+29505*x^{-10}+29505*x^{-10}+29505*x^{-10}+29505*x^{-10}+29505*x^{-10}+29505*x^{-10}+29505*x^{-10}+29505*x^{-10}+29505*x^{-10}+29505*x^{-10}+29505*x^{-10}+29505*x^{-
```

Any matrix whose characteristic polynomial π_n has a palindromic coefficient vector has eigenvalues occurring in reciprocal pairs, since $\pi_n(\lambda) = \lambda^n \pi_n(1/\lambda)$. In particular, it has determinant 1, and 1 is an eigenvalue when n is odd. We can check the determinant property numerically:

```
F = frank(20); [det(F) det(F')]
```

ans =

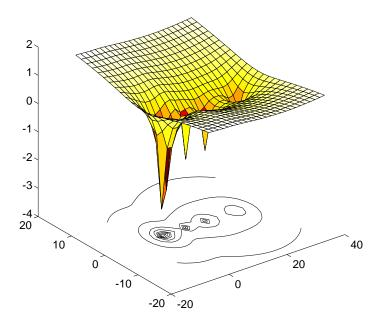


Figure 9.4: pscont(frank(10), 2, 25, [-7 33 -20 20]).

1 -14

F = frank(25); [det(F) det(F')]

ans =

1 -48886168

Since det $(A) = det(A^T)$ for any matrix A, the output is mathematically incorrect. The reason is that rounding errors influence MATLAB's evaluation of det (F_n^T) much more than its evaluation of det (F_n) ; an illuminating discussion of this phenomenon is given by Frank [11] and Wilkinson [44, Section 8], [45, pp. 92–93]. The extreme sensitivity of det (F_n) to perturbations in F_n is easy to see: if we change the (1, n) element from 1 to $1 + \epsilon$, then det (F_n) changes from 1 to $1 + (-1)^n (n-1)!\epsilon$.

The inverse of F_n is lower Hessenberg. This can be seen using the following representation of F_n noted by Rutishauser [36, Sec. 9]:

$$F_n = PC_n P,$$

where P is the identity with the order of its columns reversed (I = eye(n); P = I(:, n:-1:1) in MATLAB notation) and

$$C_n = \begin{bmatrix} 1 & & & \\ -1 & 1 & & \\ & -1 & 1 & \\ & & \ddots & \ddots & \\ & & & -1 & 1 \end{bmatrix}^{-1} \begin{bmatrix} 1 & 1 & & & \\ & 1 & 2 & & \\ & & 1 & \ddots & \\ & & & \ddots & n-1 \\ & & & & 1 \end{bmatrix}.$$

(By manipulating the identity $\det(F_n - \lambda I) = \det(C_n - \lambda I)$ the reciprocal pair property of the eigenvalues can be proved; cf. [42].) As an illustration, here is the exact inverse as returned

by the Maple Symbolic Toolbox (the MATLAB function **inv** produces nonzero, but tiny, upper triangular elements because of rounding errors):

```
inverse(frank(8))
```

ans =

E	1,	-1,	Ο,	0,	0,	0,	0,	0]
Ε	-7,	8,	-1,	Ο,	Ο,	0,	0,	0]
Ε	42,	-48,	7,	-1,	Ο,	0,	0,	0]
Ε	-210,	240,	-35,	6,	-1,	0,	0,	0]
Ε	840,	-960,	140,	-24,	5,	-1,	0,	0]
[-	-2520,	2880,	-420,	72,	-15,	4,	-1,	0]
Ε	5040,	-5760,	840,	-144,	30,	-8,	З,	-1]
[-	-5040,	5760,	-840,	144,	-30,	8,	-3,	2]

In his 1958 paper, Frank commented

"At the moment, the largest matrices resolved on the [Univac] 1103A are two 20order matrices, one real symmetric and one complex. In both cases computing time was approximately one hour, and 6–8 places of accuracy were obtained."

The complete eigensystem of a complex 20×20 matrix A is found in under a second by the MATLAB command eig(A) on the workstation used for the examples reported here! This improvement over Frank's timing is attributable not only to hardware advances but also to an algorithmic breakthrough: eig uses the QR algorithm, which was not available to Frank.

9.3 Numerical Linear Algebra

The Test Matrix Toolbox M-files embody some well-known and other not so well-known results from numerical linear algebra.

The function gfpp generates $n \times n$ matrices that produce the maximum growth of 2^{n-1} for Gaussian elimination with partial pivoting; these include Wilkinson's classic example [45, p. 212]

gfpp(7)

ans =

1	0	0	0	0	0	1
-1	1	0	0	0	0	1
-1	-1	1	0	0	0	1
-1	-1	-1	1	0	0	1
-1	-1	-1	-1	1	0	1
-1	-1	-1	-1	-1	1	1
-1	-1	-1	-1	-1	-1	1

as well as all members of the " 2^{n-1} class" described by Higham and Higham [27]. The following extract uses the toolbox routine gecp to evaluate the growth factor for complete pivoting on the Wilkinson matrix.

```
n = 20; A = gfpp(n);
[L, U] = lu(A);  % Partial pivoting.
[max(max(abs(U))) / max(max(abs(A))) 2^(n-1)] % Approximation to growth factor.
```

ans =

524288 524288

```
% Complete pivoting using toolbox routine GECP.
[L, U, P, Q, rho] = gecp(A); rho
```

rho =

2

As the output shows, complete pivoting is perfectly stable for these matrices. However, several of the matrices produced by **orthog** yield relatively large growth for complete pivoting: growth of order n/2 for real data, or n for a particular complex matrix [27].

```
n = 50;
for k = [-2 -1 1 2 3]
        A = orthog(n, k);
        [L, U, P, Q, rho] = gecp(A);
        fprintf(' %g\n', rho)
end
        25.3116
        24.7028
        25.6214
        25.3296
        50
A = hadamard(64);
[L, U, P, Q, rho] = gecp(A); rho
rho =
```

64

It is easy to show that complete pivoting suffers growth of at least n for an $n \times n$ Hadamard matrix. However, Hadamard matrices do not exist for all n.

The MATLAB function rcond computes an upper bound for $\kappa_1(A)^{-1} = (||A||_1 ||A^{-1}||_1)^{-1}$ using the LINPACK condition estimation algorithm. Although this algorithm is very reliable in general, parametrized matrices are known for which it can perform arbitrarily badly [6]. Here are two examples, from the toolbox routine condex. The underestimation ratio is approximately the same in both examples, but the second is probably the more serious because rcond does not detect any ill-conditioning whatsoever.

```
A = condex(4, 1, 1e8); format short e
% True estimate true/estimate
[cond(A,1) 1/rcond(A) cond(A,1)*rcond(A)]
```

ans =

```
A = condex(3, 2, 1e8);
[cond(A,1) 1/rcond(A) cond(A,1)*rcond(A)]
```

ans =

```
6.0000e+008 7.5000e+000 8.0000e+007
```

The QR decomposition with column pivoting of $A \in \mathbb{C}^{m \times n}$ $(m \geq n)$ is a decomposition $A\Pi = Q \begin{bmatrix} R \\ 0 \end{bmatrix}$ where Π is a permutation matrix chosen according to a certain pivoting strategy, Q is orthogonal, and R is upper triangular [14, Section 5.4.1]. This decomposition is often used to estimate the rank of A; in particular, $|r_{nn}|$ provides an upper bound for the smallest singular value $\sigma_{\min}(A)$ of A that is usually at most a factor of 10 too big. Kahan [30] designed a matrix for which $|r_{nn}|$ can be approximately 2^{n-1} times bigger than $\sigma_{\min}(A)$, and which thus shows the fallibility of the QR decomposition with column pivoting for revealing rank. The toolbox function kahan generates Kahan's matrix:

```
n = 25;
A = kahan(n, 0.6);
[Q, R, Pi] = qr(A);
norm(Pi-eye(n),1), R(n,n)/min(svd(A))
```

ans =

```
0
```

```
ans =
```

1.0638e+006

Kahan's matrix $A(\theta)$ is upper triangular and is designed so that Π is the identity in the QR decomposition with column pivoting. In practice, rounding errors can cause Π to differ from the identity for the Kahan matrix, thus nullifying the example (the test on $\Pi - I$ in the above example confirms that Π is indeed the identity here). The toolbox routine adds a small perturbation to the diagonal elements of $A(\theta)$ so that $\Pi = I$ for a range of choices of n and θ . If we set the perturbation in the above example to zero, this is what happens:

```
A = kahan(n, 0.6, 0); % Third parameter is the diagonal perturbation.
[Q, R, Pi] = qr(A);
norm(Pi-eye(n),1), R(n,n)/min(svd(A))
ans =
        2
ans =
        1.1953
```

The toolbox contains two matrices, one a Toeplitz matrix and the other a Hankel matrix, whose eigenvalues or singular values are related to π :

```
A = parter(10); format long
e = svd(A); [e e-pi]
```

ans =

```
3.14159265358968-0.000000000000113.14159265356666-0.0000000023133.14159265139317-0.00000002196633.14159252749873-0.000000126091063.14158778157056-0.000004872019243.14145930586226-0.000133347727533.13895248060091-0.002640172988883.10410768313639-0.037484970453412.78691548240413-0.354677171185661.30096907002970-1.84062358356009
```

```
A = dingdong(10);
e = eig(A); [e abs(e)-pi/2]
```

ans =

-1.57079632679484	-0.00000000000006
-1.57079632569658	-0.0000000109831
-1.57079389078528	-0.00000243600962
1.57079632678333	-0.0000000001157
1.57079626374937	-0.0000006304553
1.57072965293113	-0.00006667386377
-1.56947624030045	-0.00132008649444
1.55205384156819	-0.01874248522670
-1.39345774120206	-0.17733858559283
0.65048453501485	-0.92031179178005

Finally, here is an example of the use of the function matrix to access the test matrices sequentially, by number. The following piece of code steps through all the square matrices of arbitrary dimension, setting A to each 10×10 matrix in turn (any matrix parameters are at their default values). It evaluates the 2-norm condition number and the ratio $\mu(A) = \max_i |\lambda_i(A)| / \min_i |\lambda_i(A)|$ of the largest to smallest eigenvalue in absolute value.

```
c = []; e = [];
j = 1;
for i=1:matrix(0)
        A = full(matrix(i, 10));
        if norm(skewpart(A),1) % If not Hermitian...
        c1 = cond(A);
        eg = eig(A);
        e1 = max(abs(eg)) / min(abs(eg));
        % Filter out extremely ill-conditioned matrices.
```

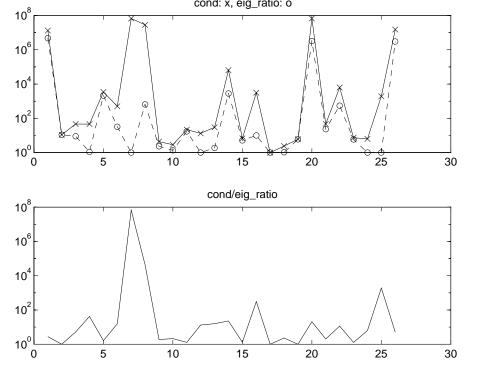


Figure 9.5: Comparison of condition number with extremal eigenvalue ratio.

if c1 <= 1e10, c(j) = c1; e(j) = e1; j = j + 1; end end end

As is well known, $\kappa_2(A)$ can be arbitrarily larger than $\mu(A)$. The plots in Figure 9.5, produced from the vectors **c** and **e** from the above code, confirm that $\kappa_2(A)/\mu(A)$ can be large.

10 M-File Leading Comment Lines

The demonstration file tmtdemo is not listed here.

```
function [x, fmax, nf] = adsmax(f, x, stopit, savit, P)
%ADSMAX Alternating directions direct search method.
         [x, fmax, nf] = ADSMAX(f, x0, STOPIT, SAVIT, P) attempts to
%
%
         maximize the function specified by the string f, using the starting
%
         vector x0. The alternating directions direct search method is used.
%
         Output arguments:
%
                     = vector yielding largest function value found,
                х
%
                fmax = function value at x,
%
                   = number of function evaluations.
                nf
%
         The iteration is terminated when either
%
                - the relative increase in function value between successive
%
                  iterations is <= STOPIT(1) (default 1e-3),
%
                - STOPIT(2) function evaluations have been performed
%
                  (default inf, i.e., no limit), or
%
                - a function value equals or exceeds STOPIT(3)
%
                  (default inf, i.e., no test on function values).
%
         Progress of the iteration is not shown if STOPIT(5) = 0 (default 1).
%
         If a non-empty fourth parameter string SAVIT is present, then
%
         'SAVE SAVIT x fmax nf' is executed after each inner iteration.
%
         By default, the search directions are the co-ordinate directions.
%
         The columns of a fifth parameter matrix P specify alternative search
%
         directions (P = EYE is the default).
%
         NB: x0 can be a matrix. In the output argument, in SAVIT saves,
             and in function calls, x has the same shape as x0.
%
%
      Reference:
%
      N.J. Higham, Optimization by direct search in matrix computations,
%
      SIAM J. Matrix Anal. Appl, 14(2): 317-333, April 1993.
```

function C = augment(A, alpha)

%AUGMENT	Augmented system matrix.
%	AUGMENT(A, ALPHA) is the square matrix
%	[ALPHA*EYE(m) A; A' ZEROS(n)] of dimension m+n, where A is m-by-n.
%	It is the symmetric and indefinite coefficient matrix of the
%	augmented system associated with a least squares problem
%	minimize NORM(A*x-b). ALPHA defaults to 1.
%	Special case: if A is a scalar, n say, then AUGMENT(A) is the
%	<pre>same as AUGMENT(RANDN(p,q)) where n = p+q and</pre>
%	<pre>p = ROUND(n/2), that is, a random augmented matrix</pre>
%	of dimension n is produced.
%	The eigenvalues of AUGMENT(A) are given in terms of the singular
%	values s(i) of A (where m>n) by
%	1/2 +/- SQRT(s(i)^2 + 1/4), i=1:n (2n eigenvalues),
%	1, (m-n eigenvalues).
%	If m < n then the first expression provides $2m$ eigenvalues and the

% remaining n-m eigenvalues are zero. % % See also SPAUGMENT. % Reference: % G.H. Golub and C.F. Van Loan, Matrix Computations, Second % Edition, Johns Hopkins University Press, Baltimore, Maryland, % 1989, sec. 5.6.4. function A = bandred(A, kl, ku) %BANDRED Band reduction by two-sided unitary transformations. % B = BANDRED(A, KL, KU) is a matrix unitarily equivalent to A % with lower bandwidth KL and upper bandwidth KU % (i.e. B(i,j) = 0 if i > j+KL or j > i+KU). % The reduction is performed using Householder transformations. % If KU is omitted it defaults to KL. % Called by RANDSVD. % This is a 'standard' reduction. Cf. reduction to bidiagonal form % prior to computing the SVD. This code is a little wasteful in that % it computes certain elements which are immediately set to zero! % % Reference: % G.H. Golub and C.F. Van Loan, Matrix Computations, second edition, % Johns Hopkins University Press, Baltimore, Maryland, 1989. % Section 5.4.3. function C = cauchy(x, y)%CAUCHY Cauchy matrix. % C = CAUCHY(X, Y), where X, Y are N-vectors, is the N-by-N matrix % with C(i,j) = 1/(X(i)+Y(j)). By default, Y = X. % Special case: if X is a scalar CAUCHY(X) is the same as CAUCHY(1:X). % Explicit formulas are known for DET(C) (which is nonzero if X and Y % both have distinct elements) and the elements of INV(C). % C is totally positive if 0 < X(1) < ... < X(N) and % 0 < Y(1) < ... < Y(N).% References: % N.J. Higham, Accuracy and Stability of Numerical Algorithms, % Society for Industrial and Applied Mathematics, Philadelphia, PA, % USA, 1996; sec. 26.1.

D.E. Knuth, The Art of Computer Programming, Volume 1, Fundamental Algorithms, second edition, Addison-Wesley, Reading, Massachusetts, 1973, p. 36.

%

%

%

%

% E.E. Tyrtyshnikov, Cauchy-Toeplitz matrices and some applications,
 % Linear Algebra and Appl., 149 (1991), pp. 1-18.
 % O. Taussky and M. Marcus, Eigenvalues of finite matrices, in
 % Survey of Numerical Analysis, J. Todd, ed., McGraw-Hill, New York,

pp. 279-313, 1962. (States the totally positive property on p. 295.)

```
function [Q, R] = cgs(A)
%CGS Classical Gram-Schmidt QR factorization.
% [Q, R] = cgs(A) uses the classical Gram-Schmidt method to compute the
% factorization A = Q*R for m-by-n A of full rank,
% where Q is m-by-n with orthonormal columns and R is n-by-n.
```

	<pre>= chebspec(n, k) Chebyshev spectral differentiation matrix. C = CHEBSPEC(N, K) is a Chebyshev spectral differentiation matrix of order N. K = 0 (the default) or 1. For K = 0 ('no boundary conditions'), C is nilpotent, with C^N = 0 and it has the null vector ONES(N,1). C is similar to a Jordan block of size N with eigenvalue zero. For K = 1, C is nonsingular and well-conditioned, and its eigenvalues have negative real parts. For both K, the computed eigenvector matrix X from EIG is ill-conditioned (MESH(REAL(X)) is interesting).</pre>
% % % % % %	 References: C. Canuto, M.Y. Hussaini, A. Quarteroni and T.A. Zang, Spectral Methods in Fluid Dynamics, Springer-Verlag, Berlin, 1988; p. 69. L.N. Trefethen and M.R. Trummer, An instability phenomenon in spectral methods, SIAM J. Numer. Anal., 24 (1987), pp. 1008-1023. D. Funaro, Computing the inverse of the Chebyshev collocation derivative, SIAM J. Sci. Stat. Comput., 9 (1988), pp. 1050-1057.

```
function C = chebvand(m,p)
```

%CHEBVAND	Vandermonde-like matrix for the Chebyshev polynomials.
%	C = CHEBVAND(P), where P is a vector, produces the (primal)
%	Chebyshev Vandermonde matrix based on the points P,
%	i.e., C(i,j) = T_{i-1}(P(j)), where T_{i-1} is the Chebyshev
%	polynomial of degree i-1.
%	CHEBVAND(M,P) is a rectangular version of CHEBVAND(P) with M rows.
%	Special case: If P is a scalar then P equally spaced points on
%	[0,1] are used.
%	Reference:
%	N.J. Higham, Stability analysis of algorithms for solving confluent
%	Vandermonde-like systems, SIAM J. Matrix Anal. Appl., 11 (1990),
%	pp. 23-41.

function [R, P, I] = cholp(A, pivot)

%CHOLP	Cholesky factorization with pivoting of a pos. semidefinite matrix.
%	[R, P] = CHOLP(A) returns R and a permutation matrix P such that
%	R'*R = P'*A*P. Only the upper triangular part of A is used.
%	[R, P, I] = CHOLP(A) returns in addition the index I of the last
%	positive diagonal element of R. The first I rows of R contain
%	the Cholesky factor of A.

```
%
        [R, I] = CHOLP(A, 0) forces P = EYE(SIZE(A)), and therefore produces
%
        the same output as R = CHOL(A) when A is positive definite (to
%
        within roundoff).
%
        This routine is based on the LINPACK routine CCHDC. It works
%
        for both real and complex matrices.
%
%
        Reference:
%
        G.H. Golub and C.F. Van Loan, Matrix Computations, Second
%
        Edition, Johns Hopkins University Press, Baltimore, Maryland,
%
        1989, sec. 4.2.9.
```

function c = chop(x, t)
%CHOP Round matrix elements.
% CHOP(X, t) is the matrix obtained by rounding the elements of X
% to t significant binary places.
% Default is t = 24, corresponding to IEEE single precision.

```
function A = chow(n, alpha, delta)
%CHOM Chow matrix = a singular Tooplitz lower Hessenhors matrix
```

%

%CHOW	Chow matrix - a singular Toeplitz lower Hessenberg matrix.
%	A = CHOW(N, ALPHA, DELTA) is a Toeplitz lower Hessenberg matrix
%	A = $H(ALPHA)$ + DELTA*EYE, where $H(i,j)$ = $ALPHA^{(i-j+1)}$.
%	H(ALPHA) has p = FLOOR(N/2) zero eigenvalues, the rest being
%	4*ALPHA*COS(k*PI/(N+2))^2, k=1:N-p.
%	Defaults: ALPHA = 1, DELTA = 0.
%	References:
%	T.S. Chow, A class of Hessenberg matrices with known
%	eigenvalues and inverses, SIAM Review, 11 (1969), pp. 391-395.
%	G. Fairweather, On the eigenvalues and eigenvectors of a class of

```
Hessenberg matrices, SIAM Review, 13 (1971), pp. 220-221.
```

```
function C = circul(v)
%CIRCUL Circulant matrix.
%
         C = CIRCUL(V) is the circulant matrix whose first row is V.
%
         (A circulant matrix has the property that each row is obtained
%
         from the previous one by cyclically permuting the entries one step
%
         forward; it is a special Toeplitz matrix in which the diagonals
%
         'wrap round'.)
%
         Special case: if V is a scalar then C = CIRCUL(1:V).
%
         The eigensystem of C (N-by-N) is known explicitly. If t is an Nth
%
         root of unity, then the inner product of V with W = [1 t t^2 ... t^N]
%
         is an eigenvalue of C, and W(N:-1:1) is an eigenvector of C.
%
         Reference:
%
         P.J. Davis, Circulant Matrices, John Wiley, 1977.
```

```
function A = clement(n, k)
%CLEMENT
           Clement matrix - tridiagonal with zero diagonal entries.
%
           CLEMENT(N, K) is a tridiagonal matrix with zero diagonal entries
%
           and known eigenvalues. It is singular if N is odd. About 64
%
           percent of the entries of the inverse are zero. The eigenvalues
%
           are plus and minus the numbers N-1, N-3, N-5, ..., (1 or 0).
%
           For K = 0 (the default) the matrix is unsymmetric, while for
%
           K = 1 it is symmetric.
%
           CLEMENT(N, 1) is diagonally similar to CLEMENT(N).
%
           Similar properties hold for TRIDIAG(X,Y,Z) where Y = ZEROS(N,1).
%
           The eigenvalues still come in plus/minus pairs but they are not
%
           known explicitly.
%
%
           References:
%
           P.A. Clement, A class of triple-diagonal matrices for test
%
              purposes, SIAM Review, 1 (1959), pp. 50-52.
%
           A. Edelman and E. Kostlan, The road from Kac's matrix to Kac's
%
              random polynomials. In John~G. Lewis, editor, Proceedings of
%
              the Fifth SIAM Conference on Applied Linear Algebra Society
%
              for Industrial and Applied Mathematics, Philadelphia, 1994,
%
              pp. 503-507.
%
           O. Taussky and J. Todd, Another look at a matrix of Mark Kac,
%
              Linear Algebra and Appl., 150 (1991), pp. 341-360.
```

function [U, R, V] = cod(A, tol)

%COD Complete orthogonal decomposition. % [U, R, V] = COD(A, TOL) computes a decomposition A = U*T*V, where U and V are unitary, T = [R 0; 0 0] has the same dimensions as % % A, and R is upper triangular and nonsingular of dimension rank(A). % Rank decisions are made using TOL, which defaults to approximately % MAX(SIZE(A))*NORM(A)*EPS. % By itself, COD(A, TOL) returns R. % Reference: % G.H. Golub and C.F. Van Loan, Matrix Computations, Second % Edition, Johns Hopkins University Press, Baltimore, Maryland, 1989, sec. 5.4.2. %

function C = comp(A, k)

%COMP	Comparison matrices.
%	COMP(A) is $DIAG(B) - TRIL(B,-1) - TRIU(B,1)$, where $B = ABS(A)$.
%	COMP(A, 1) is A with each diagonal element replaced by its
%	absolute value, and each off-diagonal element replaced by minus
%	the absolute value of the largest element in absolute value in
%	its row. However, if A is triangular COMP(A, 1) is too.
%	COMP(A, 0) is the same as COMP(A).
%	COMP(A) is often denoted by $M(A)$ in the literature.

% Reference (e.g.):
 % N.J. Higham, A survey of condition number estimation for
 % triangular matrices, SIAM Review, 29 (1987), pp. 575-596.

function A = compan(p)%COMPAN Companion matrix. COMPAN(P) is a companion matrix. There are three cases. % % If P is a scalar then COMPAN(P) is the P-by-P matrix COMPAN(1:P+1). % If P is an (n+1)-vector, COMPAN(P) is the n-by-n companion matrix % whose first row is -P(2:n+1)/P(1). If P is a square matrix, COMPAN(P) is the companion matrix % % of the characteristic polynomial of P, computed as % COMPAN(POLY(P)). % References: % J.H. Wilkinson, The Algebraic Eigenvalue Problem, % Oxford University Press, 1965, p. 12. G.H. Golub and C.F. Van Loan, Matrix Computations, second edition, % % Johns Hopkins University Press, Baltimore, Maryland, 1989, % sec 7.4.6. % C. Kenney and A.J. Laub, Controllability and stability radii for % companion form systems, Math. Control Signals Systems, 1 (1988), pp. 239-256. (Gives explicit formulas for the singular values of % % COMPAN(P).)

function y = cond(A, p)

```
%COND Matrix condition number in 1, 2, Frobenius, or infinity norm.
% For p = 1, 2, 'fro', inf, COND(A,p) = NORM(A,p) * NORM(INV(A),p).
% If p is omitted then p = 2 is used.
% A may be a rectangular matrix if p = 2; in this case COND(A)
% is the ratio of the largest singular value of A to the smallest
% (and hence is infinite if A is rank deficient).
```

function A = condex(n, k, theta)

%CONDEX	'Counterexamples' to matrix condition number estimators.
%	CONDEX(N, K, THETA) is a 'counterexample' matrix to a condition
%	estimator. It has order N and scalar parameter THETA (default 100).
%	If N is not equal to the 'natural' size of the matrix then
%	the matrix is padded out with an identity matrix to order N.
%	The matrix, its natural size, and the estimator to which it applies
%	are specified by K (default K = 4) as follows:
%	K = 1: 4-by-4, LINPACK (RCOND)
%	K = 2: 3-by-3, LINPACK (RCOND)
%	K = 3: arbitrary, LINPACK (RCOND) (independent of THETA)
%	K = 4: N >= 4, SONEST (Higham 1988)
%	(Note that in practice the K = 4 matrix is not usually a
%	counterexample because of the rounding errors in forming it.)

%	References:
%	A.K. Cline and R.K. Rew, A set of counter-examples to three
%	condition number estimators, SIAM J. Sci. Stat. Comput.,
%	4 (1983), pp. 602-611.
%	N.J. Higham, FORTRAN codes for estimating the one-norm of a real or
%	complex matrix, with applications to condition estimation
%	(Algorithm 674), ACM Trans. Math. Soft., 14 (1988), pp. 381-396.

function x = cpltaxes(z)
%CPLTAXES Determine suitable AXIS for plot of complex vector.
% X = CPLTAXES(Z), where Z is a complex vector,
% determines a 4-vector X such that AXIS(X) sets axes for a plot
% of Z that has axes of equal length and leaves a reasonable amount
% of space around the edge of the plot.

Called by FV, GERSH, PS and PSCONT.

%

function A = cycol(n, k)%CYCOL Matrix whose columns repeat cyclically. A = CYCOL([M N], K) is an M-by-N matrix of the form A = B(1:M,1:N)% % where B = [C C C ...] and C = RANDN(M, K). Thus A's columns repeat % cyclically, and A has rank at most K. K need not divide N. % K defaults to ROUND(N/4). % CYCOL(N, K), where N is a scalar, is the same as CYCOL([N N], K). % % This type of matrix can lead to underflow problems for Gaussian % elimination: see NA Digest Volume 89, Issue 3 (January 22, 1989).

```
function [L, D, P, rho] = diagpiv(A)
%DIAGPIV
             Diagonal pivoting factorization with partial pivoting.
%
             Given a symmetric matrix A,
%
             [L, D, P, rho] = diagpiv(A) computes a permutation P,
%
             a unit lower triangular L, and a block diagonal D
%
             with 1x1 and 2x2 diagonal blocks, such that
%
             P*A*P' = L*D*L'.
%
             The Bunch-Kaufman partial pivoting strategy is used.
%
             Rho is the growth factor.
%
             Reference:
%
             J.R. Bunch and L. Kaufman, Some stable methods for calculating
%
             inertia and solving symmetric linear systems, Math. Comp.,
             31(137):163-179, 1977.
%
```

function A = dingdong(n)
%DINGDONG Dingdong matrix - a symmetric Hankel matrix.
% A = DINGDONG(N) is the symmetric N-by-N Hankel matrix with
% A(i,j) = 0.5/(N-i-j+1.5).

% The eigenvalues of A cluster around PI/2 and -PI/2. % Invented by F.N. Ris. % Reference: % J.C. Nash, Compact Numerical Methods for Computers: Linear % Algebra and Function Minimisation, second edition, Adam Hilger, % Bristol, 1990 (Appendix 1).

```
function [c, d, e] = dorr(n, theta)
```

```
%DORR Dorr matrix - diagonally dominant, ill conditioned, tridiagonal.
%
       [C, D, E] = DORR(N, THETA) returns the vectors defining a row diagonally
%
       dominant, tridiagonal M-matrix that is ill conditioned for small
%
       values of the parameter THETA >= 0.
%
       If only one output parameter is supplied then
%
       C = FULL(TRIDIAG(C,D,E)), i.e., the matrix iself is returned.
%
       The columns of INV(C) vary greatly in norm. THETA defaults to 0.01.
%
       The amount of diagonal dominance is given by (ignoring rounding errors):
%
             COMP(C)*ONES(N,1) = THETA*(N+1)<sup>2</sup> * [1 0 0 ... 0 1]'.
%
       Reference:
%
       F.W. Dorr, An example of ill-conditioning in the numerical
%
       solution of singular perturbation problems, Math. Comp., 25 (1971),
%
       pp. 271-283.
```

```
function A = dramadah(n, k)
```

%DRAMADAH	A (0,1) matrix whose inverse has large integer entries.
%	An anti-Hadamard matrix A is a matrix with elements O or 1 for
%	<pre>which MU(A) := NORM(INV(A),'FRO') is maximal.</pre>
%	A = DRAMADAH(N, K) is an N-by-N (0,1) matrix for which MU(A) is
%	relatively large, although not necessarily maximal.
%	Available types (the default is $K = 1$):
%	K = 1: A is Toeplitz, with $ABS(DET(A)) = 1$, and $MU(A) > c(1.75)^N$,
%	where c is a constant.
%	K = 2: A is upper triangular and Toeplitz.
%	The inverses of both types have integer entries.
%	
%	Another interesting (0,1) matrix:
%	K = 3: A has maximal determinant among (0,1) lower Hessenberg
%	<pre>matrices: det(A) = the n'th Fibonacci number. A is Toeplitz.</pre>
%	The eigenvalues have an interesting distribution in the complex
%	plane.
%	References:
%	R.L. Graham and N.J.A. Sloane, Anti-Hadamard matrices,
%	Linear Algebra and Appl., 62 (1984), pp. 113-137.
%	L. Ching, The maximum determinant of an nxn lower Hessenberg
%	(0,1) matrix, Linear Algebra and Appl., 183 (1993), pp. 147-153.

```
function y = dual(x, p)
%DUAL
         Dual vector with respect to Holder p-norm.
%
         Y = DUAL(X, p), where 1 <= p <= inf, is a vector of unit q-norm
%
         that is dual to X with respect to the p-norm, that is,
%
         norm(Y, q) = 1 where 1/p + 1/q = 1 and there is
%
         equality in the Holder inequality: X'*Y = norm(X, p)*norm(Y, q).
%
         Special case: DUAL(X), where X \ge 1 is a scalar, returns Y such
%
                       that 1/X + 1/Y = 1.
%
         Called by PNORM.
function [X, D, s] = eigsens(A)
%EIGSENS
           Eigenvalue condition numbers.
           EIGSENS(A) is a vector of condition numbers for the eigenvalues
%
%
           of A (reciprocals of the Wilkinson s(lambda) numbers).
%
           These condition numbers are the reciprocals of the cosines of the
%
           angles between the left and right eigenvectors.
%
           [V, D, s] = EIGSENS(A) is equivalent to
%
                       [V, D] = EIG(A); s = EIGSENS(A);
%
           Reference:
%
           G.H. Golub and C.F. Van Loan, Matrix Computations, Second
%
           Edition, Johns Hopkins University Press, Baltimore, Maryland,
%
           1989, sec. 7.2.2.
function f = fdemo(A)
%FDEMO
         Demonstration function for direct search maximizers.
%
         FDEMO(A) is the reciprocal of the underestimation ratio for RCOND
%
         applied to the square matrix A.
%
         Demonstration function for ADSMAX, MDSMAX and NMSMAX.
function A = fiedler(c)
%FIEDLER Fiedler matrix - symmetric.
          A = FIEDLER(C), where C is an n-vector, is the n-by-n symmetric
%
%
          matrix with elements ABS(C(i)-C(j)).
%
          Special case: if C is a scalar, then A = FIEDLER(1:C)
%
                        (i.e. A(i,j) = ABS(i-j)).
%
          Properties:
%
            FIEDLER(N) has a dominant positive eigenvalue and all the other
%
                       eigenvalues are negative (Szego, 1936).
%
            Explicit formulas for INV(A) and DET(A) are given by Todd (1977)
%
            and attributed to Fiedler. These indicate that INV(A) is
%
            tridiagonal except for nonzero (1,n) and (n,1) elements.
%
            [I think these formulas are valid only if the elements of
%
            C are in increasing or decreasing order---NJH.]
```

% References: % G. Szego, Solution to problem 3705, Amer. Math. Monthly,

% 43 (1936), pp. 246-259. J. Todd, Basic Numerical Mathematics, Vol. 2: Numerical Algebra, % % Birkhauser, Basel, and Academic Press, New York, 1977, p. 159. function A = forsythe(n, alpha, lambda) %FORSYTHE Forsythe matrix - a perturbed Jordan block. FORSYTHE(N, ALPHA, LAMBDA) is the N-by-N matrix equal to % % JORDBLOC(N, LAMBDA) except it has an ALPHA in the (N,1) position. % It has the characteristic polynomial % $DET(A-t*EYE) = (LAMBDA-t)^N - (-1)^N ALPHA.$ % ALPHA defaults to SQRT(EPS) and LAMBDA to O. function F = frank(n, k)%FRANK Frank matrix --- ill conditioned eigenvalues. % F = FRANK(N, K) is the Frank matrix of order N. It is upper % Hessenberg with determinant 1. K = 0 is the default; if K = 1 the % elements are reflected about the anti-diagonal (1,N)--(N,1). % F has all positive eigenvalues and they occur in reciprocal pairs % (so that 1 is an eigenvalue if N is odd). % The eigenvalues of F may be obtained in terms of the zeros of the % Hermite polynomials. % The FLOOR(N/2) smallest eigenvalues of F are ill conditioned, % the more so for bigger N. % DET(FRANK(N)') comes out far from 1 for large N---see Frank (1958) % and Wilkinson (1960) for discussions. % % This version incorporates improvements suggested by W. Kahan. % % References: % W.L. Frank, Computing eigenvalues of complex matrices by determinant % evaluation and by methods of Danilewski and Wielandt, J. Soc. % Indust. Appl. Math., 6 (1958), pp. 378-392 (see pp. 385, 388). % G.H. Golub and J.H. Wilkinson, Ill-conditioned eigensystems and the % computation of the Jordan canonical form, SIAM Review, 18 (1976), % pp. 578-619 (Section 13). % H. Rutishauser, On test matrices, Programmation en Mathematiques % Numeriques, Editions Centre Nat. Recherche Sci., Paris, 165, % 1966, pp. 349-365. Section 9. % J.H. Wilkinson, Error analysis of floating-point computation, % Numer. Math., 2 (1960), pp. 319-340 (Section 8). % J.H. Wilkinson, The Algebraic Eigenvalue Problem, Oxford University % Press, 1965 (pp. 92-93). % The next two references give details of the eigensystem, as does % Rutishauser (see above). % P.J. Eberlein, A note on the matrices denoted by B_n, SIAM J. Appl. % Math., 20 (1971), pp. 87-92. % J.M. Varah, A generalization of the Frank matrix, SIAM J. Sci. Stat. % Comput., 7 (1986), pp. 835-839.

```
function [f, e] = fv(B, nk, thmax, noplot)
%FV
        Field of values (or numerical range).
%
        FV(A, NK, THMAX) evaluates and plots the field of values of the
%
        NK largest leading principal submatrices of A, using THMAX
%
        equally spaced angles in the complex plane.
%
        The defaults are NK = 1 and THMAX = 16.
%
        (For a 'publication quality' picture, set THMAX higher, say 32.)
%
        The eigenvalues of A are displayed as 'x'.
%
        Alternative usage: [F, E] = FV(A, NK, THMAX, 1) suppresses the
%
        plot and returns the field of values plot data in F, with A's
%
        eigenvalues in E. Note that NORM(F, INF) approximates the
%
        numerical radius,
%
                  \max \{ abs(z) : z \text{ is in the field of values of } A \}.
%
        Theory:
%
        Field of values FV(A) = set of all Rayleigh quotients. FV(A) is a
%
        convex set containing the eigenvalues of A. When A is normal FV(A) is
%
        the convex hull of the eigenvalues of A (but not vice versa).
%
                z = x'Ax/(x'x), z' = x'A'x/(x'x)
%
                => REAL(z) = x'Hx/(x'x),
                                           H = (A+A')/2
%
                MIN(EIG(H)) \leq REAL(z) \leq MAX(EIG(H))
        so
%
        with equality for x = corresponding eigenvectors of H. For these x,
%
        RQ(A,x) is on the boundary of FV(A).
%
%
        Based on an original routine by A. Ruhe.
%
%
        References:
%
        R.A. Horn and C.R. Johnson, Topics in Matrix Analysis, Cambridge
%
             University Press, 1991, Section 1.5.
%
        A.S. Householder, The Theory of Matrices in Numerical Analysis,
%
             Blaisdell, New York, 1964, Section 3.3.
%
        C.R. Johnson, Numerical determination of the field of values of a
%
             general complex matrix, SIAM J. Numer. Anal., 15 (1978),
%
             pp. 595-602.
```

```
function [A, e] = gallery(n)
```

%GALLERY	Famous, and not so famous, test matrices.
% A =	GALLERY(N) is an N-by-N matrix with some special property.
% The	following values of N are currently available:
% N	= 3 is badly conditioned.
% N	= 4 is the Wilson matrix. Symmetric pos def, integer inverse.
% N	= 5 is an interesting eigenvalue problem: defective, nilpotent.
% N	= 8 is the Rosser matrix, a classic symmetric eigenvalue problem.
%	[A, e] = GALLERY(8) returns the exact eigenvalues in e.
% N	= 21 is Wilkinson's tridiagonal W21+, another eigenvalue problem.
% Ori	ginal version supplied with MATLAB. Modified by N.J. Higham.
%	
% Ref	erences:

```
    % J.R. Westlake, A Handbook of Numerical Matrix Inversion and Solution
    % of Linear Equations, John Wiley, New York, 1968.
    % J.H. Wilkinson, The Algebraic Eigenvalue Problem, Oxford University
    % Press, 1965.
```

function [L, U, rho] = ge(A)
%GE Gaussian elimination without pivoting.
% [L, U, RHO] = GE(A) computes the factorization A = L*U,
% where L is unit lower triangular and U is upper triangular.
% RHO is the growth factor.
% By itself, GE(A) returns the final reduced matrix from the
% elimination containing both L and U.

```
function A = gearm(n, i, j)
%GEARM
         Gear matrix.
%
         A = GEARM(N,I,J) is the N-by-N matrix with ones on the sub- and
%
         super-diagonals, SIGN(I) in the (1,ABS(I)) position, SIGN(J)
%
         in the (N,N+1-ABS(J)) position, and zeros everywhere else.
%
         Defaults: I = N, j = -N.
%
         All eigenvalues are of the form 2*COS(a) and the eigenvectors
%
         are of the form [SIN(w+a), SIN(w+2a), ..., SIN(w+Na)].
%
         The values of a and w are given in the reference below.
%
         A can have double and triple eigenvalues and can be defective.
%
         GEARM(N) is singular.
%
         (GEAR is a Simulink function, hence GEARM for Gear matrix.)
%
         Reference:
%
         C.W. Gear, A simple set of test matrices for eigenvalue programs,
%
         Math. Comp., 23 (1969), pp. 119-125.
```

function [L, U, P, Q, rho] = gecp(A)
%GECP Gaussian elimination with complete pivoting.
% [L, U, P, Q, RHO] = GECP(A) computes the factorization P*A*Q = L*U,
% where L is unit lower triangular, U is upper triangular,
% and P and Q are permutation matrices. RHO is the growth factor.
% By itself, GECP(A) returns the final reduced matrix from the
% elimination containing both L and U.

```
function [G, e] = gersh(A, noplot)
%GERSH Gershgorin disks.
% GERSH(A) draws the Gershgorin disks for the matrix A.
% The eigenvalues are plotted as crosses 'x'.
% Alternative usage: [G, E] = GERSH(A, 1) suppresses the plot
% and returns the data in G, with A's eigenvalues in E.
%
% Try GERSH(LESP(N)) and GERSH(SMOKE(N,1)).
```

```
function A = gfpp(T, c)
%GFPP
        Matrix giving maximal growth factor for Gaussian elim. with pivoting.
%
        GFPP(T) is a matrix of order N for which Gaussian elimination
%
        with partial pivoting yields a growth factor 2^{(N-1)}.
%
        T is an arbitrary nonsingular upper triangular matrix of order N-1.
%
        GFPP(T, C) sets all the multipliers to C (0 \le C \le 1)
        and gives growth factor (1+C)^{(N-1)}.
%
%
        GFPP(N, C) (a special case) is the same as GFPP(EYE(N-1), C) and
%
        generates the well-known example of Wilkinson.
%
        Reference:
%
        N.J. Higham and D.J. Higham, Large growth factors in
%
        Gaussian elimination with pivoting, SIAM J. Matrix Analysis and
%
        Appl., 10 (1989), pp. 155-164.
function x = gj(A, b, piv)
           Gauss-Jordan elimination to solve Ax = b.
%GJ
%
           x = GJ(A, b, PIV) solves Ax = b by Gauss-Jordan elimination,
           where A is a square, nonsingular matrix.
%
%
           PIV determines the form of pivoting:
%
               PIV = 0:
                                   no pivoting,
%
               PIV = 1 (default): partial pivoting.
function G = \operatorname{grcar}(n, k)
%GRCAR
           Grcar matrix - a Toeplitz matrix with sensitive eigenvalues.
%
           GRCAR(N, K) is an N-by-N matrix with -1s on the
           subdiagonal, 1s on the diagonal, and K superdiagonals of 1s.
%
%
           The default is K = 3. The eigenvalues of this matrix form an
%
           interesting pattern in the complex plane (try PS(GRCAR(32))).
%
           References:
%
           J.F. Grcar, Operator coefficient methods for linear equations,
%
                Report SAND89-8691, Sandia National Laboratories, Albuquerque,
%
                New Mexico, 1989 (Appendix 2).
%
           N.M. Nachtigal, L. Reichel and L.N. Trefethen, A hybrid GMRES
%
                algorithm for nonsymmetric linear systems, SIAM J. Matrix Anal.
%
                Appl., 13 (1992), pp. 796-825.
function H = hadamard(n)
%HADAMARD Hadamard matrix.
           HADAMARD(N) is a Hadamard matrix of order N, that is,
%
%
           a matrix H with elements 1 or -1 such that H*H' = N*EYE(N).
%
           An N-by-N Hadamard matrix with N>2 exists only if REM(N,4) = 0.
%
           This function handles only the cases where N, N/12 or N/20
%
           is a power of 2.
%
           Reference:
%
           S.W. Golomb and L.D. Baumert, The search for Hadamard matrices,
```

```
Amer. Math. Monthly, 70 (1963) pp. 12-17.
```

%

```
function A = hanowa(n, d)
%HANOWA A matrix whose eigenvalues lie on a vertical line in the complex plane.
%
         HANOWA(N, d) is the N-by-N block 2x2 matrix (thus N = 2M must be even)
%
                        [d*EYE(M)
                                    -DIAG(1:M)
%
                         DIAG(1:M)
                                     d*EYE(M)]
%
         It has complex eigenvalues lambda(k) = d + / - k + i \quad (1 \le k \le M).
         Parameter d defaults to -1.
%
%
         Reference:
%
         E. Hairer, S.P. Norsett and G. Wanner, Solving Ordinary
%
         Differential Equations I: Nonstiff Problems, Springer-Verlag,
%
         Berlin, 1987. (pp. 86-87)
```

```
function H = hilb(n)
%HILB
       Hilbert matrix.
%
        HILB(N) is the N-by-N matrix with elements 1/(i+j-1).
%
        It is a famous example of a badly conditioned matrix.
%
        COND(HILB(N)) grows like EXP(3.5*N).
%
        See INVHILB (standard MATLAB routine) for the exact inverse, which
%
        has integer entries.
%
        HILB(N) is symmetric positive definite, totally positive, and a
%
        Hankel matrix.
%
        References:
%
        M.-D. Choi, Tricks or treats with the Hilbert matrix, Amer. Math.
%
            Monthly, 90 (1983), pp. 301-312.
%
        N.J. Higham, Accuracy and Stability of Numerical Algorithms,
%
            Society for Industrial and Applied Mathematics, Philadelphia, PA,
%
            USA, 1996; sec. 26.1.
%
        M. Newman and J. Todd, The evaluation of matrix inversion
%
            programs, J. Soc. Indust. Appl. Math., 6 (1958), pp. 466-476.
%
        D.E. Knuth, The Art of Computer Programming,
%
            Volume 1, Fundamental Algorithms, second edition, Addison-Wesley,
%
            Reading, Massachusetts, 1973, p. 37.
```

```
function [v, beta] = house(x)
%HOUSE
         Householder matrix.
         If [v, beta] = HOUSE(x) then H = EYE - beta*v*v' is a Householder
%
%
         matrix such that Hx = -sign(x(1))*norm(x)*e_1.
%
         NB: If x = 0 then v = 0, beta = 1 is returned.
%
             x can be real or complex.
%
             sign(x) := exp(i*arg(x)) (= x./abs(x) when x ~= 0).
%
         Theory: (textbook references Golub & Van Loan 1989, 38-43;
%
                  Stewart 1973, 231-234, 262; Wilkinson 1965, 48-50).
%
         Hx = y: (I - beta*v*v')x = -s*e_1.
%
         Must have |s| = norm(x), v = x+s*e_1, and
%
         x'y = x'Hx = (x'Hx)' real \Rightarrow arg(s) = arg(x(1)).
%
         So take s = sign(x(1))*norm(x) (which avoids cancellation).
```

```
%
         v'v = (x(1)+s)^2 + x(2)^2 + \ldots + x(n)^2
%
             = 2*norm(x)*(norm(x) + |x(1)|).
%
%
         References:
%
         G.H. Golub and C.F. Van Loan, Matrix Computations, second edition,
%
            Johns Hopkins University Press, Baltimore, Maryland, 1989.
%
         G.W. Stewart, Introduction to Matrix Computations, Academic Press,
%
            New York, 1973,
%
         J.H. Wilkinson, The Algebraic Eigenvalue Problem, Oxford University
%
            Press, 1965.
```

function A = invhess(x, y)%INVHESS Inverse of an upper Hessenberg matrix. INVHESS(X, Y), where X is an N-vector and Y an N-1 vector, % % is the matrix whose lower triangle agrees with that of % ONES(N,1) *X' and whose strict upper triangle agrees with % that of [1 Y] * ONES(1, N). % The matrix is nonsingular if X(1) = 0 and X(i+1) = Y(i)% for all i, and its inverse is an upper Hessenberg matrix. % If Y is omitted it defaults to -X(1:N-1). % Special case: if X is a scalar INVHESS(X) is the same as % INVHESS(1:X). % References: % F.N. Valvi and V.S. Geroyannis, Analytic inverses and % determinants for a class of matrices, IMA Journal of Numerical % Analysis, 7 (1987), pp. 123-128. % W.-L. Cao and W.J. Stewart, A note on inverses of Hessenberg-like % matrices, Linear Algebra and Appl., 76 (1986), pp. 233-240. % Y. Ikebe, On inverses of Hessenberg matrices, Linear Algebra and % Appl., 24 (1979), pp. 93-97. % P. Rozsa, On the inverse of band matrices, Integral Equations and % Operator Theory, 10 (1987), pp. 82-95.

function A = invol(n)%INVOL An involutory matrix. % A = INVOL(N) is an N-by-N involutory (A*A = EYE(N)) and % ill-conditioned matrix. % It is a diagonally scaled version of HILB(N). % NB: B = (EYE(N)-A)/2 and B = (EYE(N)+A)/2 are idempotent (B*B = B). % Reference: A.S. Householder and J.A. Carpenter, The singular values % % of involutory and of idempotent matrices, Numer. Math. 5 (1963), % pp. 234-237.

function [A, detA] = ipjfact(n, k)
%IPJFACT A Hankel matrix with factorial elements.

% A = IPJFACT(N, K) is the matrix with % A(i,j) = (i+j)!(K = 0, default)% A(i,j) = 1/(i+j)! (K = 1) % Both are Hankel matrices. % The determinant and inverse are known explicitly. % If a second output argument is present, d = DET(A) is returned: % [A, d] = IPJFACT(N, K);% Suggested by P. R. Graves-Morris. % % Reference: % M.J.C. Gover, The explicit inverse of factorial Hankel matrices, % Dept. of Mathematics, University of Bradford, 1993. function J = jordbloc(n, lambda) %JORDBLOC Jordan block. JORDBLOC(N, LAMBDA) is the N-by-N Jordan block with eigenvalue % % LAMBDA. LAMBDA = 1 is the default. function U = kahan(n, theta, pert) %KAHAN Kahan matrix - upper trapezoidal. % KAHAN(N, THETA) is an upper trapezoidal matrix % that has some interesting properties regarding estimation of % condition and rank. % The matrix is N-by-N unless N is a 2-vector, in which case it % is N(1)-by-N(2). % The parameter THETA defaults to 1.2. % The useful range of THETA is 0 < THETA < PI. % % To ensure that the QR factorization with column pivoting does not % interchange columns in the presence of rounding errors, the diagonal % is perturbed by PERT*EPS*diag([N:-1:1]). % The default is PERT = 25, which ensures no interchanges for KAHAN(N) % up to at least N = 90 in IEEE arithmetic. % KAHAN(N, THETA, PERT) uses the given value of PERT. % The inverse of KAHAN(N, THETA) is known explicitly: see % Higham (1987, p. 588), for example. % The diagonal perturbation was suggested by Christian Bischof. % % References: % W. Kahan, Numerical linear algebra, Canadian Math. Bulletin, % 9 (1966), pp. 757-801. % N.J. Higham, A survey of condition number estimation for % triangular matrices, SIAM Review, 29 (1987), pp. 575-596.

function A = kms(n, rho)
%KMS Kac-Murdock-Szego Toeplitz matrix.

```
%
       A = KMS(N, RHO) is the N-by-N Kac-Murdock-Szego Toeplitz matrix with
%
       A(i,j) = RHO^{(ABS((i-j)))} (for real RHO).
%
       If RHO is complex, then the same formula holds except that elements
%
       below the diagonal are conjugated.
       RHO defaults to 0.5.
%
%
       Properties:
%
          A has an LDL' factorization with
%
                   L = INV(TRIW(N, -RHO, 1)'),
%
                   D(i,i) = (1-ABS(RHO)^2)*EYE(N) \text{ except } D(1,1) = 1.
%
          A is positive definite if and only if 0 < ABS(RHO) < 1.
%
          INV(A) is tridiagonal.
%
        Reference:
%
        W.F. Trench, Numerical solution of the eigenvalue problem
%
        for Hermitian Toeplitz matrices, SIAM J. Matrix Analysis and Appl.,
%
        10 (1989), pp. 135-146 (and see the references therein).
```

```
function B = krylov(A, x, j)
%KRYLOV
           Krylov matrix.
%
           KRYLOV(A, x, j) is the Krylov matrix
%
                 [x, Ax, A^2x, \ldots, A^{(j-1)x}],
%
           where A is an n-by-n matrix and x is an n-vector.
%
           Defaults: x = ONES(n,1), j = n.
%
           KRYLOV(n) is the same as KRYLOV(RANDN(n)).
%
           Reference:
%
           G.H. Golub and C.F. Van Loan, Matrix Computations, second edition,
%
           Johns Hopkins University Press, Baltimore, Maryland, 1989, p. 369.
```

```
function A = lauchli(n, mu)
%LAUCHLI Lauchli matrix - rectangular.
%
           LAUCHLI(N, MU) is the (N+1)-by-N matrix [ONES(1,N); MU*EYE(N))].
           It is a well-known example in least squares and other problems
%
%
           that indicates the dangers of forming A'*A.
%
           MU defaults to SQRT(EPS).
%
           Reference:
%
           P. Lauchli, Jordan-Elimination und Ausgleichung nach
%
           kleinsten Quadraten, Numer. Math, 3 (1961), pp. 226-240.
```

```
function A = lehmer(n)
%LEHMER Lehmer matrix - symmetric positive definite.
% A = LEHMER(N) is the symmetric positive definite N-by-N matrix with
% A(i,j) = i/j for j >= i.
% A is totally nonnegative. INV(A) is tridiagonal, and explicit
% formulas are known for its entries.
% N <= COND(A) <= 4*N*N.</pre>
```

%	References:
%	M. Newman and J. Todd, The evaluation of matrix inversion
%	programs, J. Soc. Indust. Appl. Math., 6 (1958), pp. 466-476.
%	Solutions to problem E710 (proposed by D.H. Lehmer): The inverse
%	of a matrix, Amer. Math. Monthly, 53 (1946), pp. 534-535.
%	J. Todd, Basic Numerical Mathematics, Vol. 2: Numerical Algebra,
%	Birkhauser, Basel, and Academic Press, New York, 1977, p. 154.

function T = lesp(n)%LESP A tridiagonal matrix with real, sensitive eigenvalues. LESP(N) is an N-by-N matrix whose eigenvalues are real and smoothly % % distributed in the interval approximately [-2*N-3.5, -4.5]. % The sensitivities of the eigenvalues increase exponentially as % the eigenvalues grow more negative. % The matrix is similar to the symmetric tridiagonal matrix with the same diagonal entries and with off-diagonal entries 1, % % via a similarity transformation with D = diag(1!, 2!, ..., N!). % References: % H.W.J. Lenferink and M.N. Spijker, On the use of stability regions in % the numerical analysis of initial value problems, % Math. Comp., 57 (1991), pp. 221-237. % L.N. Trefethen, Pseudospectra of matrices, in Numerical Analysis 1991, % Proceedings of the 14th Dundee Conference, % D.F. Griffiths and G.A. Watson, eds, Pitman Research Notes in % Mathematics, volume 260, Longman Scientific and Technical, Essex, UK, 1992, pp. 234-266. %

function A = lotkin(n)
%LOTKIN Lotkin matrix.
% A = LOTKIN(N) is the Hilbert matrix with its first row altered to
% all ones. A is unsymmetric, ill-conditioned, and has many negative
% eigenvalues of small magnitude.
% The inverse has integer entries and is known explicitly.
% Reference:
% M. Lotkin, A set of test matrices, MTAC, 9 (1955), pp. 153-161.

function A = makejcf(n, e, m, X)

%MAKEJCF	A matrix with given Jordan canonical form.
%	MAKEJCF(N, E, M) is a matrix having the Jordan canonical form
%	whose i'th Jordan block is of dimension M(i) with eigenvalue E(i),
%	and where $N = SUM(M)$.
%	Defaults: $E = 1:N$, $M = ONES(SIZE(E))$ with $M(1)$ so that $SUM(M) = N$.
%	The matrix is constructed by applying a random similarity
%	transformation to the Jordan form.
%	Alternatively, the matrix used in the similarity transformation
%	can be specified as a fifth parameter.

```
    % In particular, MAKEJCF(N, E, M, EYE(N)) returns the Jordan form
    % itself.
    % NB: The JCF is very sensitive to rounding errors.
```

function A = matrix(k, n)%MATRIX Test Matrix Toolbox information and matrix access by number. % MATRIX(K, N) is the N-by-N instance of the matrix number K in % the Test Matrix Toolbox (including some of the matrices provided % with MATLAB), with all other parameters set to their default. % N.B. Only those matrices which take an arbitrary dimension N % are included (thus GALLERY is omitted, for example). % MATRIX(K) is a string containing the name of the K'th matrix. % MATRIX(0) is the number of matrices, i.e. the upper limit for K. % Thus to set A to each N-by-N test matrix in turn use a loop like % for k=1:matrix(0) % A = matrix(k, N);% Aname = matrix(k); % The name of the matrix % end % MATRIX(-1) returns the version number and date of the toolbox. % MATRIX with no arguments lists the names of the M-files in the % collection. % References: % N.J. Higham. The Test Matrix Toolbox for Matlab (version 3.0), % Numerical Analysis Report No. 276, Manchester Centre for % Computational Mathematics, Manchester, England, September 1995. % N.J. Higham, Algorithm 694: A collection of test matrices in % MATLAB, ACM Trans. Math. Soft., 17 (1991), pp. 289-305. % % Matrices omitted are: gallery, hadamard, hanowa, lauchli, % neumann, wathen, wilk. % Matrices provided with MATLAB that are included here: invhilb, % magic.

function S = matsignt(T)
%MATSIGNT Matrix sign function of a triangular matrix.
% S = MATSIGN(T) computes the matrix sign function S of the
% upper triangular matrix T using a recurrence.
% Adapted from FUNM. Called by SIGNM.

function [x, fmax, nf] = mdsmax(fun, x, stopit, savit)
%MDSMAX Multidirectional search method for direct search optimization.
% [x, fmax, nf] = MDSMAX(fun, x0, STOPIT, SAVIT) attempts to
% maximize the function specified by the string fun, using the
% starting vector x0. The method of multidirectional search is used.
% Output arguments:
% x = vector yielding largest function value found,

```
%
                fmax = function value at x,
%
                nf = number of function evaluations.
%
         The iteration is terminated when either
%
                - the relative size of the simplex is <= STOPIT(1)
%
                  (default 1e-3),
%
                - STOPIT(2) function evaluations have been performed
%
                  (default inf, i.e., no limit), or
%
                - a function value equals or exceeds STOPIT(3)
%
                  (default inf, i.e., no test on function values).
%
         The form of the initial simplex is determined by STOPIT(4):
%
            STOPIT(4) = 0: regular simplex (sides of equal length, the default)
%
            STOPIT(4) = 1: right-angled simplex.
%
         Progress of the iteration is not shown if STOPIT(5) = 0 (default 1).
%
         If a non-empty fourth parameter string SAVIT is present, then
%
         'SAVE SAVIT x fmax nf' is executed after each inner iteration.
%
         NB: x0 can be a matrix. In the output argument, in SAVIT saves,
%
             and in function calls, x has the same shape as x0.
% References:
% [1] V.J. Torczon, Multi-directional search: A direct search algorithm for
      parallel machines, Ph.D. Thesis, Rice University, Houston, Texas, 1989.
%
% [2] V.J. Torczon, On the convergence of the multidirectional search
      algorithm, SIAM J. Optimization, 1 (1991), pp. 123-145.
%
\% [3] N.J. Higham, Optimization by direct search in matrix computations,
      SIAM J. Matrix Anal. Appl, 14(2): 317-333, April 1993.
%
function [Q, R] = mgs(A)
%MGS
         Modified Gram-Schmidt QR factorization.
%
         [Q, R] = mgs(A) uses the modified Gram-Schmidt method to compute the
%
         factorization A = Q * R for m-by-n A of full rank,
%
         where Q is m-by-n with orthonormal columns and R is n-by-n.
function A = \min_{i=1}^{n} (n)
%MINIJ
         Symmetric positive definite matrix MIN(i,j).
%
         A = MINIJ(N) is the N-by-N symmetric positive definite matrix with
%
         A(i,j) = MIN(i,j).
%
         Properties, variations:
%
         INV(A) is tridiagonal: it is minus the second difference matrix
%
                     except its (N,N) element is 1.
%
         2*A-ONES(N) (Givens' matrix) has tridiagonal inverse and
%
                     eigenvalues .5*sec<sup>2</sup>([2r-1)PI/4N], r=1:N.
%
         (N+1)*ONES(N)-A also has a tridiagonal inverse.
%
         References:
%
         J. Todd, Basic Numerical Mathematics, Vol. 2: Numerical Algebra,
%
            Birkhauser, Basel, and Academic Press, New York, 1977, p. 158.
         D.E. Rutherford, Some continuant determinants arising in physics and
%
%
            chemistry---II, Proc. Royal Soc. Edin., 63, A (1952), pp. 232-241.
%
            (For the eigenvalues of Givens' matrix.)
```

```
function A = moler(n, alpha)
        Moler matrix - symmetric positive definite.
%MOLER
%
         A = MOLER(N, ALPHA) is the symmetric positive definite N-by-N matrix
%
         U'*U where U = TRIW(N, ALPHA).
%
         For ALPHA = -1 (the default) A(i,j) = MIN(i,j)-2, A(i,i) = i.
%
         A has one small eigenvalue.
%
         Nash (1990) attributes the ALPHA = -1 matrix to Moler.
%
%
         Reference:
%
         J.C. Nash, Compact Numerical Methods for Computers: Linear
%
         Algebra and Function Minimisation, second edition, Adam Hilger,
%
         Bristol, 1990 (Appendix 1).
```

```
function [A, T] = neumann(n)
%NEUMANN Singular matrix from the discrete Neumann problem (sparse).
%
          NEUMANN(N) is the singular, row diagonally dominant matrix resulting
%
          from discretizing the Neumann problem with the usual five point
%
          operator on a regular mesh.
%
          It has a one-dimensional null space with null vector ONES(N,1).
%
          The dimension N should be a perfect square, or else a 2-vector,
%
          in which case the dimension of the matrix is N(1)*N(2).
%
          Reference:
%
          R.J. Plemmons, Regular splittings and the discrete Neumann
          problem, Numer. Math., 25 (1976), pp. 153-161.
%
```

```
function [x, fmax, nf] = nmsmax(fun, x, stopit, savit)
```

```
%NMSMAX Nelder-Mead simplex method for direct search optimization.
%
         [x, fmax, nf] = NMSMAX(fun, x0, STOPIT, SAVIT) attempts to
%
         maximize the function specified by the string fun, using the
%
         starting vector x0. The Nelder-Mead direct search method is used.
%
         Output arguments:
%
                х
                     = vector yielding largest function value found,
%
                fmax = function value at x,
%
                   = number of function evaluations.
                nf
%
         The iteration is terminated when either
%
                - the relative size of the simplex is <= STOPIT(1)
%
                  (default 1e-3),
%
                - STOPIT(2) function evaluations have been performed
%
                  (default inf, i.e., no limit), or
%
                - a function value equals or exceeds STOPIT(3)
%
                  (default inf, i.e., no test on function values).
%
         The form of the initial simplex is determined by STOPIT(4):
%
            STOPIT(4) = 0: regular simplex (sides of equal length, the default)
%
            STOPIT(4) = 1: right-angled simplex.
%
         Progress of the iteration is not shown if STOPIT(5) = 0 (default 1).
%
         If a non-empty fourth parameter string SAVIT is present, then
%
         'SAVE SAVIT x fmax nf' is executed after each inner iteration.
```

% NB: x0 can be a matrix. In the output argument, in SAVIT saves, % and in function calls, x has the same shape as x0. % References: % J.E. Dennis, Jr., and D.J. Woods, Optimization on microcomputers: % The Nelder-Mead simplex algorithm, in New Computing Environments: % Microcomputers in Large-Scale Computing, A. Wouk, ed., Society for Industrial and Applied Mathematics, Philadelphia, 1987, pp. 116-122. % % N.J. Higham, Optimization by direct search in matrix computations, % SIAM J. Matrix Anal. Appl, 14(2): 317-333, April 1993. function H = ohess(x)%OHESS Random, orthogonal upper Hessenberg matrix. H = OHESS(N) is an N-by-N real, random, orthogonal % % upper Hessenberg matrix. % Alternatively, H = OHESS(X), where X is an arbitrary real % N-vector (N > 1) constructs H non-randomly using the elements % of X as parameters. % In both cases H is constructed via a product of N-1 Givens rotations. % Note: See Gragg (1986) for how to represent an N-by-N (complex) % unitary Hessenberg matrix with positive subdiagonal elements in terms % of 2N-1 real parameters (the Schur parametrization). % This M-file handles the real case only and is intended simply as a % convenient way to generate random or non-random orthogonal Hessenberg % matrices. %

% Reference:
 % W.B. Gragg, The QR algorithm for unitary Hessenberg matrices,
 % J. Comp. Appl. Math., 16 (1986), pp. 1-8.

function Q = orthog(n, k)

%ORTHOG Orthogonal and nearly orthogonal matrices.

(%	0 =	ORTH	HOG(N, K) selects the K'th type of matrix of order N.
	%			or exactly orthogonal matrices, K < 0 for diagonal scalings of
	%	ort	hogor	nal matrices.
	%	Ava	ilabl	le types: (K = 1 is the default)
•	%	К =	1:	Q(i,j) = SQRT(2/(n+1)) * SIN(i*j*PI/(n+1))
	%			Symmetric eigenvector matrix for second difference matrix.
	%	К =	2:	Q(i,j) = 2/SQRT(2*n+1)) * SIN(2*i*j*PI/(2*n+1))
	%			Symmetric.
	%	К =	3:	Q(r,s) = EXP(2*PI*i*(r-1)*(s-1)/n) / SQRT(n) (i=SQRT(-1))
	%			Unitary, the Fourier matrix. Q^4 is the identity.
	%			This is essentially the same matrix as $FFT(EYE(N))/SQRT(N)!$
0	%	К =	4:	Helmert matrix: a permutation of a lower Hessenberg matrix,
	%			whose first row is ONES(1:N)/SQRT(N).
9	%	К =	5:	Q(i,j) = SIN(2*PI*(i-1)*(j-1)/n) + COS(2*PI*(i-1)*(j-1)/n).
0	%			Symmetric matrix arising in the Hartley transform.
	%	K =	-1:	Q(i,j) = COS((i-1)*(j-1)*PI/(n-1))

% % %	Chebyshev Vandermonde-like matrix, based on extrema of $T(n-1)$. K = -2: $Q(i,j) = COS((i-1)*(j-1/2)*PI/n)$) Chebyshev Vandermonde-like matrix, based on zeros of $T(n)$.
%	References:
%	N.J. Higham and D.J. Higham, Large growth factors in Gaussian
%	elimination with pivoting, SIAM J. Matrix Analysis and Appl.,
%	10 (1989), pp. 155-164.
%	P. Morton, On the eigenvectors of Schur's matrix, J. Number Theory,
%	12 (1980), pp. 122-127. (Re. ORTHOG(N, 3))
%	H.O. Lancaster, The Helmert Matrices, Amer. Math. Monthly, 72 (1965),
%	pp. 4-12.
%	D. Bini and P. Favati, On a matrix algebra related to the discrete
%	Hartley transform, SIAM J. Matrix Anal. Appl., 14 (1993),
%	pp. 500-507.

function A = parter(n)

%parter % %	Parter matrix - a Toeplitz matrix with singular values near PI. PARTER(N) is the matrix with (i,j) element 1/(i-j+0.5). It is a Cauchy matrix and a Toeplitz matrix.
%	At the Second SIAM Conference on Linear Algebra, Raleigh, N.C.,
%	1985, Cleve Moler noted that most of the singular values of
%	PARTER(N) are very close to PI. An explanation of the phenomenon
%	was given by Parter; see also the paper by Tyrtyshnikov.
%	
%	References:
%	The MathWorks Newsletter, Volume 1, Issue 1, March 1986, page 2.
%	S.V. Parter, On the distribution of the singular values of Toeplitz
%	matrices, Linear Algebra and Appl., 80 (1986), pp. 115-130.
%	E.E. Tyrtyshnikov, Cauchy-Toeplitz matrices and some applications,
%	Linear Algebra and Appl., 149 (1991), pp. 1-18.

	P = pascal(n, k)
%PASCAL	Pascal matrix.
%	P = PASCAL(N) is the Pascal matrix of order N: a symmetric positive
%	definite matrix with integer entries taken from Pascal's
%	triangle.
%	The Pascal matrix is totally positive and its inverse has
%	integer entries. Its eigenvalues occur in reciprocal pairs.
%	COND(P) is approximately 16^N/(N*PI) for large N.
%	PASCAL(N,1) is the lower triangular Cholesky factor (up to signs
%	of columns) of the Pascal matrix. It is involutary (is its own
%	inverse).
%	PASCAL(N,2) is a transposed and permuted version of PASCAL(N,1)
%	which is a cube root of the identity.
%	References:
	R. Brawer and M. Pirovino, The linear algebra of the Pascal matrix,

% % %	Linear Algebra and Appl., 174 (1992), pp. 13-23 (this paper gives a factorization of L = PASCAL(N,1) and a formula for the elements of L^k).
%	N.J. Higham, Accuracy and Stability of Numerical Algorithms,
%	Society for Industrial and Applied Mathematics, Philadelphia, PA,
%	USA, 1996; sec. 26.4.
%	S. Karlin, Total Positivity, Volume 1, Stanford University Press,
%	1968. (Page 137: shows i+j-1 choose j is TP (i,j=0,1,).
%	PASCAL(N) is a submatrix of this matrix.)
%	M. Newman and J. Todd, The evaluation of matrix inversion programs,
%	J. Soc. Indust. Appl. Math., 6(4):466476, 1958.
%	H. Rutishauser, On test matrices, Programmation en Mathematiques
%	Numeriques, Editions Centre Nat. Recherche Sci., Paris, 165,
%	1966, pp. 349-365. (Gives an integral formula for the
%	elements of PASCAL(N).)
%	J. Todd, Basic Numerical Mathematics, Vol. 2: Numerical Algebra,
%	Birkhauser, Basel, and Academic Press, New York, 1977, p. 172.
%	H.W. Turnbull, The Theory of Determinants, Matrices, and Invariants,
	•
%	Blackie, London and Glasgow, 1929. (PASCAL(N,2) on page 332.)

function T = pdtoep(n, m, w, theta)

	- paccop(,,,,
%PDTOEP	Symmetric positive definite Toeplitz matrix.
%	PDTOEP(N, M, W, THETA) is an N-by-N symmetric positive (semi-)
%	definite (SPD) Toeplitz matrix, comprised of the sum of M rank 2
%	(or, for certain THETA, rank 1) SPD Toeplitz matrices.
%	Specifically,
%	$T = W(1) * T(THETA(1)) + \ldots + W(M) * T(THETA(M)),$
%	<pre>where T(THETA(k)) has (i,j) element COS(2*PI*THETA(k)*(i-j)).</pre>
%	Defaults: $M = N$, $W = RAND(M,1)$, THETA = RAND(M,1).
%	Reference:
%	G. Cybenko and C.F. Van Loan, Computing the minimum eigenvalue of
%	a symmetric positive definite Toeplitz matrix, SIAM J. Sci. Stat.
%	Comput., 7 (1986), pp. 123-131.

function P = pei(n, alpha)%PEI Pei matrix. % PEI(N, ALPHA), where ALPHA is a scalar, is the symmetric matrix % ALPHA*EYE(N) + ONES(N). % If ALPHA is omitted then ALPHA = 1 is used. % The matrix is singular for ALPHA = 0, -N. % Reference: % ${\tt M}.{\tt L}.$ Pei, A test matrix for inversion procedures, % Comm. ACM, 5 (1962), p. 508.

function P = pentoep(n, a, b, c, d, e)
%PENTOEP Pentadiagonal Toeplitz matrix (sparse).

```
%
           P = PENTOEP(N, A, B, C, D, E) is the N-by-N pentadiagonal
%
           Toeplitz matrix with diagonals composed of the numbers
%
           A =: P(3,1), B =: P(2,1), C =: P(1,1), D =: P(1,2), E =: P(1,3).
%
           Default: (A,B,C,D,E) = (1,-10,0,10,1) (a matrix of Rutishauser).
%
                     This matrix has eigenvalues lying approximately on
%
                     the line segment 2*\cos(2*t) + 20*i*\sin(t).
%
%
           Interesting plots are
%
           PS(FULL(PENTOEP(32,0,1,0,0,1/4))) - 'triangle'
%
           PS(FULL(PENTOEP(32,0,1/2,0,0,1))) - 'propeller'
%
           PS(FULL(PENTOEP(32,0,1/2,1,1,1))) - 'fish'
%
           References:
%
           R.M. Beam and R.F. Warming, The asymptotic spectra of
%
              banded Toeplitz and quasi-Toeplitz matrices, SIAM J. Sci.
%
              Comput. 14 (4), 1993, pp. 971-1006.
%
           H. Rutishauser, On test matrices, Programmation en Mathematiques
%
              Numeriques, Editions Centre Nat. Recherche Sci., Paris, 165,
%
              1966, pp. 349-365.
```

```
function [est, x, k] = pnorm(A, p, tol, noprint)
%PNORM
         Estimate of matrix p-norm (1 <= p <= inf).
%
         [EST, x, k] = PNORM(A, p, TOL) estimates the Holder p-norm of a
%
         matrix A, using the p-norm power method with a specially
%
         chosen starting vector.
%
         TOL is a relative convergence tolerance (default 1E-4).
%
         Returned are the norm estimate EST (which is a lower bound for the
%
         exact p-norm), the corresponding approximate maximizing vector x,
%
         and the number of power method iterations k.
%
         A nonzero fourth argument causes trace output to the screen.
%
         If A is a vector, this routine simply returns NORM(A, p).
%
%
         See also NORM, NORMEST.
%
         Note: The estimate is exact for p = 1, but is not always exact for
%
         p = 2 \text{ or } p = \inf. Code could be added to treat p = 2 and p = \inf
%
         separately.
%
%
         Calls DUAL and SEQA.
%
%
         Reference:
%
         N.J. Higham, Estimating the matrix p-norm,
%
         Numer. Math., 62 (1992), pp. 539-555.
```

function A	= poisson(n)
%POISSON	Block tridiagonal matrix from Poisson's equation (sparse).
%	POISSON(N) is the block tridiagonal matrix of order N^2
%	resulting from discretizing Poisson's equation with the
%	5-point operator on an N-by-N mesh.

%	Reference:
%	G.H. Golub and C.F. Van Loan, Matrix Computations, second edition,
%	Johns Hopkins University Press, Baltimore, Maryland, 1989
%	(Section 4.5.4).

```
function [U, H] = poldec(A)
%POLDEC
          Polar decomposition.
%
          [U, H] = POLDEC(A) computes a matrix U of the same dimension
%
          as A, and a Hermitian positive semi-definite matrix H,
          such that A = U * H.
%
%
          U has orthonormal columns if m>=n, and orthonormal rows if m<=n.
%
          U and H are computed via an SVD of A.
%
          U is a nearest unitary matrix to A in both the 2-norm and the
%
          Frobenius norm.
%
          Reference:
%
          N.J. Higham, Computing the polar decomposition---with applications,
          SIAM J. Sci. Stat. Comput., 7(4):1160--1174, 1986.
%
%
%
          (The name 'polar' is reserved for a graphics routine.)
```

```
function A = prolate(n, w)
```

%PROLATE	Prolate matrix - symmetric, ill-conditioned Toeplitz matrix.
%	A = PROLATE(N, W) is the N-by-N prolate matrix with parameter W.
%	It is a symmetric Toeplitz matrix.
%	If 0 < W < 0.5 then
%	- A is positive definite
%	- the eigenvalues of A are distinct, lie in (0, 1), and
%	tend to cluster around 0 and 1.
%	W defaults to 0.25.
%	Reference:
%	J.M. Varah. The Prolate matrix. Linear Algebra and Appl.,
%	187:269278, 1993.

```
function y = ps(A, m, tol, rl, marksize)
%PS
        Dot plot of a pseudospectrum.
%
        PS(A, M, TOL, RL) plots an approximation to a pseudospectrum
%
        of the square matrix A, using M random perturbations of size TOL.
%
        M defaults to a SIZE(A)-dependent value and TOL to 1E-3.
%
        RL defines the type of perturbation:
          RL = 0 (default): absolute complex perturbations of 2-norm TOL.
%
%
          RL = 1:
                             absolute real perturbations of 2-norm TOL.
%
          RL = -1:
                             componentwise real perturbations of size TOL.
%
        The eigenvalues of A are plotted as crosses 'x'.
%
        PS(A, M, TOL, RL, MARKSIZE) uses the specified marker size instead
%
        of a size that depends on the figure size, the matrix order, and M.
```

```
%
        If MARKSIZE < 0, the plot is suppressed and the plot data is returned
%
        as an output argument.
%
        PS(A, 0) plots just the eigenvalues of A.
%
        For a given TOL, the pseudospectrum of A is the set of
%
        pseudo-eigenvalues of A, that is, the set
%
        { e : e is an eigenvalue of A+E, for some E with NORM(E) <= TOL }.
%
%
        Reference:
%
        L.N. Trefethen, Pseudospectra of matrices, in D.F. Griffiths and
%
             G.A. Watson, eds, Numerical Analysis 1991, Proceedings of the 14th
%
             Dundee Conference, vol. 260, Pitman Research Notes in Mathematics,
%
             Longman Scientific and Technical, Essex, UK, 1992, pp. 234-266.
```

```
function [x, y, z, m] = pscont(A, k, npts, ax, levels)
%PSCONT
          Contours and colour pictures of pseudospectra.
%
          PSCONT(A, K, NPTS, AX, LEVELS) plots LOG10(1/NORM(R(z))),
%
          where R(z) = INV(z*I-A) is the resolvent of the square matrix A,
%
          over an NPTS-by-NPTS grid.
%
          NPTS defaults to a SIZE(A)-dependent value.
%
          The limits are AX(1) and AX(2) on the x-axis and
%
                         AX(3) and AX(4) on the y-axis.
%
          If AX is omitted, suitable limits are guessed based on the
%
          eigenvalues of A.
%
          The eigenvalues of A are plotted as crosses 'x'.
%
          K determines the type of plot:
%
              K = O (default) PCOLOR and CONTOUR
%
              K = 1
                              PCOLOR only
%
              K = 2
                              SURFC (SURF and CONTOUR)
%
              K = 3
                              SURF only
%
              K = 4
                              CONTOUR only
%
          The contours levels are specified by the vector LEVELS, which
%
          defaults to -10:-1 (recall we are plotting log10 of the data).
%
          Thus, by default, the contour lines trace out the boundaries of
%
          the epsilon pseudospectra for epsilon = 1e-10, ..., 1e-1.
%
          [X, Y, Z, NPTS] = PSCONT(A, ...) returns the plot data X, Y, Z
%
          and the value of NPTS used.
%
%
          After calling this function you may want to change the
%
          color map (e.g., type COLORMAP HOT - see HELP COLOR) and the
%
          shading (e.g., type SHADING INTERP - see HELP INTERP).
%
          For an explanation of the term 'pseudospectra' see PS.M.
%
          When A is real and the grid is symmetric about the x-axis, this
%
          routine exploits symmetry to halve the computational work.
%
          Colour pseduospectral pictures of this type are referred to as
%
          'spectral portraits' by Godunov, Kostin, and colleagues.
%
          References:
%
          V. I. Kostin, Linear algebra algorithms with guaranteed accuracy,
```

% Technical Report TR/PA/93/05, CERFACS, Toulouse, France, 1993.
 % L.N. Trefethen, Pseudospectra of matrices, in D.F. Griffiths and
 % G.A. Watson, eds, Numerical Analysis 1991, Proceedings of the 14th
 % Dundee Conference, vol. 260, Pitman Research Notes in Mathematics,
 % Longman Scientific and Technical, Essex, UK, 1992, pp. 234-266.

```
function B = qmult(A)
%QMULT Pre-multiply by random orthogonal matrix.
%
        QMULT(A) is Q * A where Q is a random real orthogonal matrix from
%
        the Haar distribution, of dimension the number of rows in A.
%
        Special case: if A is a scalar then QMULT(A) is the same as
%
                      QMULT(EYE(A)).
%
        Called by RANDSVD.
%
%
        Reference:
%
        G.W. Stewart, The efficient generation of random
%
        orthogonal matrices with an application to condition estimators,
%
        SIAM J. Numer. Anal., 17 (1980), 403-409.
```

function A = rando(n, k)

%RANDO	Random matrix with elements -1, 0 or 1.
%	A = RANDO(N, K) is a random N-by-N matrix with elements from
%	one of the following discrete distributions (default K = 1):
%	K = 1: $A(i,j) = 0$ or 1 with equal probability,
%	K = 2: $A(i,j) = -1$ or 1 with equal probability,
%	K = 3: $A(i,j)$ = -1, 0 or 1 with equal probability.
%	N may be a 2-vector, in which case the matrix is $N(1)$ -by- $N(2)$.

function A = randsvd(n, kappa, mode, kl, ku)
%RANDSVD Random matrix with pre-assigned singular values.

```
RANDSVD(N, KAPPA, MODE, KL, KU) is a (banded) random matrix of order N
%
%
       with COND(A) = KAPPA and singular values from the distribution MODE.
%
       N may be a 2-vector, in which case the matrix is N(1)-by-N(2).
%
       Available types:
              MODE = 1:
%
                        one large singular value,
%
              MODE = 2: one small singular value,
%
              MODE = 3: geometrically distributed singular values,
              MODE = 4:
%
                          arithmetically distributed singular values,
%
              MODE = 5:
                          random singular values with unif. dist. logarithm.
%
       If omitted, MODE defaults to 3, and KAPPA defaults to SQRT(1/EPS).
%
       If MODE < 0 then the effect is as for ABS(MODE) except that in the
%
       original matrix of singular values the order of the diagonal entries
%
       is reversed: small to large instead of large to small.
%
       KL and KU are the lower and upper bandwidths respectively; if they
%
       are omitted a full matrix is produced.
%
       If only KL is present, KU defaults to KL.
%
       Special case: if KAPPA < 0 then a random full symmetric positive
```

%	definite matrix is produced with COND(A) = -KAPPA and
%	eigenvalues distributed according to MODE.
%	KL and KU, if present, are ignored.
% % %	Reference: N.J. Higham, Accuracy and Stability of Numerical Algorithms, Society for Industrial and Applied Mathematics, Philadelphia, PA, USA, 1996; sec. 26.3.

function A	= redheff(n)
%REDHEFF	A (0,1) matrix of Redheffer associated with the Riemann hypothesis.
%	A = REDHEFF(N) is an N-by-N matrix of Os and 1s defined by
%	A(i,j) = 1 if $j = 1$ or if i divides j,
%	A(i,j) = 0 otherwise.
%	It has N - FLOOR(LOG2(N)) - 1 eigenvalues equal to 1,
%	a real eigenvalue (the spectral radius) approximately SQRT(N),
%	a negative eigenvalue approximately -SQRT(N),
%	and the remaining eigenvalues are provably ''small''.
%	Barrett and Jarvis (1992) conjecture that
%	'the small eigenvalues all lie inside the unit circle
%	ABS(Z) = 1'',
%	and a proof of this conjecture, together with a proof that some
%	eigenvalue tends to zero as N tends to infinity, would yield
%	a new proof of the prime number theorem.
%	The Riemann hypothesis is true if and only if
%	DET(A) = O($N^{(1/2+epsilon)}$) for every epsilon > 0
%	('!' denotes factorial).
%	See also RIEMANN.
%	Reference:
%	W.W. Barrett and T.J. Jarvis,
%	Spectral Properties of a Matrix of Redheffer,
%	Linear Algebra and Appl., 162 (1992), pp. 673-683.

function A = riemann(n)

%RIEMANN	A matrix associated with the Riemann hypothesis.
%	A = RIEMANN(N) is an N-by-N matrix for which the
%	Riemann hypothesis is true if and only if
%	DET(A) = O(N! N^($-1/2$ +epsilon)) for every epsilon > 0
%	('!' denotes factorial).
%	A = B(2:N+1, 2:N+1), where
%	B(i,j) = i-1 if i divides j and -1 otherwise.
%	Properties include, with M = N+1:
%	Each eigenvalue E(i) satisfies ABS(E(i)) <= M - 1/M.
%	i <= E(i) <= i+1 with at most M-SQRT(M) exceptions.
%	All integers in the interval (M/3, M/2] are eigenvalues.
%	
%	See also REDHEFF.

%	Reference:
%	F. Roesler, Riemann's hypothesis as an eigenvalue problem,
%	Linear Algebra and Appl., 81 (1986), pp. 153-198.

function z = rq(A,x)
%RQ Rayleigh quotient.
% RQ(A,x) is the Rayleigh quotient of A and x, x'*A*x/(x'*x).
% Called by FV.

```
function A = rschur(n, mu, x, y)
%RSCHUR
          An upper quasi-triangular matrix.
%
          A = RSCHUR(N, MU, X, Y) is an N-by-N matrix in real Schur form.
%
          All the diagonal blocks are 2-by-2 (except for the last one, if N
%
          is odd) and the k'th has the form [x(k) y(k); -y(k) x(k)].
%
          Thus the eigenvalues of A are x(k) + / - i * y(k).
%
          MU (default 1) controls the departure from normality.
%
          Defaults: X(k) = -k^2/10, Y(k) = -k, i.e., the eigenvalues
%
                    lie on the parabola x = -y^2/10.
          References:
%
%
          F. Chatelin, Eigenvalues of Matrices, John Wiley, Chichester, 1993;
%
             Section 4.2.7.
          F. Chatelin and V. Fraysse, Qualitative computing: Elements
%
%
             of a theory for finite precision computation, Lecture notes,
%
             CERFACS, Toulouse, France and THOMSON-CSF, Orsay, France,
%
             June 1993.
```

function see(A, k)

%see	Pictures of a matrix and its (pseudo-) inverse.
%	<pre>SEE(A) displays MESH(A), MESH(PINV(A)), SEMILOGY(SVD(A),'o'),</pre>
%	and (if A is square) $FV(A)$ in four subplot windows.
%	SEE(A, 1) plots an approximation to the pseudospectrum in the
%	third window instead of the singular values.
%	SEE(A, -1) plots only the eigenvalues in the fourth window,
%	which is much quicker than plotting the field of values.
%	If A is complex, only real parts are used for the mesh plots.
%	If A is sparse, just SPY(A) is shown.

function y = seqa(a, b, n)
%SEQA Additive sequence.
% Y = SEQA(A, B, N) produces a row vector comprising N equally
% spaced numbers starting at A and finishing at B.
% If N is omitted then 10 points are generated.

```
function x = seqcheb(n, k)
%SEQCHEB Sequence of points related to Chebyshev polynomials.
% X = SEQCHEB(N, K) produces a row vector of length N.
% There are two choices:
% K = 1: zeros of T_N, (the default)
% K = 2: extrema of T_{N-1},
% where T_k is the Chebsyhev polynomial of degree k.
```

function y = seqm(a, b, n)
%SEQM Multiplicative sequence.
% Y = SEQM(A, B, N) produces a row vector comprising N
% logarithmically equally spaced numbers, starting at A ~= 0
% and finishing at B ~= 0.
% If A*B < 0 and N > 2 then complex results are produced.
% If N is omitted then 10 points are generated.

function show(x)
%SHOW Display signs of matrix elements.
% SHOW(X) displays X in 'FORMAT +' form, that is,
% with '+', '-' and blank representing positive, negative
% and zero elements respectively.

function [S, N] = signm(A)
%SIGNM Matrix sign decomposition.
% [S, N] = SIGNM(A) is the matrix sign decomposition A = S*N,
% computed via the Schur decomposition.
% S is the matrix sign function, sign(A).
% Reference:
% N.J. Higham, The matrix sign decomposition and its relation to the
% polar decomposition, Linear Algebra and Appl., 212/213:3-20, 1994.

function S = skewpart(A)
%SKEWPART Skew-symmetric (skew-Hermitian) part.
% SKEWPART(A) is the skew-symmetric (skew-Hermitian) part of A,
% (A - A')/2.
% It is the nearest skew-symmetric (skew-Hermitian) matrix to A in
% both the 2- and the Frobenius norms.

function A = smoke(n, k)
%SMOKE Smoke matrix - complex, with a 'smoke ring' pseudospectrum.
% SMOKE(N) is an N-by-N matrix with 1s on the
% superdiagonal, 1 in the (N,1) position, and powers of
% roots of unity along the diagonal.
% SMOKE(N, 1) is the same except for a zero (N,1) element.
% The eigenvalues of SMOKE(N, 1) are the N'th roots of unity;

```
% those of SMOKE(N) are the N'th roots of unity times 2^(1/N).
%
% Try PS(SMOKE(32)). For SMOKE(N, 1) the pseudospectrum looks
% like a sausage folded back on itself.
% GERSH(SMOKE(N, 1)) is interesting.
% Reference:
% Reference:
% L. Reichel and L.N. Trefethen, Eigenvalues and pseudo-eigenvalues of
% Toeplitz matrices, Linear Algebra and Appl., 162-164:153-185, 1992.
```

```
function A = sparsify(A, p)
%SPARSIFY Randomly sets matrix elements to zero.
% S = SPARSIFY(A, P) is A with elements randomly set to zero
% (S = S' if A is square and A = A', i.e. symmetry is preserved).
% Each element has probability P of being zeroed.
% Thus on average 100*P percent of the elements of A will be zeroed.
% Default: P = 0.25.
```

```
function S = sub(A, i, j)
%SUB Principal submatrix.
% SUB(A,i,j) is A(i:j,i:j).
% SUB(A,i) is the leading principal submatrix of order i,
% A(1:i,1:i), if i>0, and the trailing principal submatrix
% of order ABS(i) if i<0.</pre>
```

```
function S = symmpart(A)
%SYMMPART Symmetric (Hermitian) part.
% SYMMPART(A) is the symmetric (Hermitian) part of A, (A + A')/2.
% It is the nearest symmetric (Hermitian) matrix to A in both the
% 2- and the Frobenius norms.
```

function [Q, T] = trap2tri(L) %TRAP2TRI Unitary reduction of trapezoidal matrix to triangular form. [Q, T] = TRAP2TRI(L), where L is an m-by-n lower trapezoidal % % matrix with $m \ge n$, produces a unitary Q such that QL = [T; 0], % where T is n-by-n and lower triangular. % Q is a product of Householder transformations. % Called by RANDSVD. % % Reference: % G.H. Golub and C.F. Van Loan, Matrix Computations, second edition, % Johns Hopkins University Press, Baltimore, Maryland, 1989. % P5.2.5, p. 220.

```
function T = tridiag(n, x, y, z)
%TRIDIAG Tridiagonal matrix (sparse).
%
          TRIDIAG(X, Y, Z) is the tridiagonal matrix with subdiagonal X,
%
          diagonal Y, and superdiagonal Z.
%
          X and Z must be vectors of dimension one less than Y.
          Alternatively TRIDIAG(N, C, D, E), where C, D, and E are all
%
          scalars, yields the Toeplitz tridiagonal matrix of order N
%
%
          with subdiagonal elements C, diagonal elements D, and superdiagonal
%
          elements E.
                        This matrix has eigenvalues (Todd 1977)
%
                   D + 2*SQRT(C*E)*COS(k*PI/(N+1)), k=1:N.
%
          TRIDIAG(N) is the same as TRIDIAG(N,-1,2,-1), which is
%
          a symmetric positive definite M-matrix (the negative of the
%
          second difference matrix).
%
          References:
%
          J. Todd, Basic Numerical Mathematics, Vol. 2: Numerical Algebra,
%
            Birkhauser, Basel, and Academic Press, New York, 1977, p. 155.
%
          D.E. Rutherford, Some continuant determinants arising in physics and
%
            chemistry---II, Proc. Royal Soc. Edin., 63, A (1952), pp. 232-241.
function t = triw(n, alpha, k)
%TRIW
        Upper triangular matrix discussed by Wilkinson and others.
%
        TRIW(N, ALPHA, K) is the upper triangular matrix with ones on
%
        the diagonal and ALPHAs on the first K >= 0 superdiagonals.
%
        N may be a 2-vector, in which case the matrix is N(1)-by-N(2) and
%
        upper trapezoidal.
%
        Defaults: ALPHA = -1,
%
                  K = N - 1
                                (full upper triangle).
%
        TRIW(N) is a matrix discussed by Kahan, Golub and Wilkinson.
%
```

%
% Ostrowski (1954) shows that
% COND(TRIW(N,2)) = COT(PI/(4*N))^2,
% and for large ABS(ALPHA),
% COND(TRIW(N,ALPHA)) is approximately ABS(ALPHA)^N*SIN(PI/(4*N-2)).

```
Adding -2^{(2-N)} to the (N,1) element makes TRIW(N) singular, as does adding -2^{(1-N)} to all elements in the first column.
```

References:

% %

%

%

%

%

%

%

%

%

%

%

%

%

```
G.H. Golub and J.H. Wilkinson, Ill-conditioned eigensystems and the
computation of the Jordan canonical form, SIAM Review,
18(4), 1976, pp. 578-619.
```

```
W. Kahan, Numerical linear algebra, Canadian Math. Bulletin,
9 (1966), pp. 757-801.
```

```
    A.M. Ostrowski, On the spectrum of a one-parametric family of
matrices, J. Reine Angew. Math., 193 (3/4), 1954, pp. 143-160.
    J.H. Wilkinson, Singular-value decomposition---basic aspects,
in D.A.H. Jacobs, ed., Numerical Software---Needs and Availability,
```

```
65
```

Academic Press, London, 1978, pp. 109-135.

```
function V = vand(m, p)
%VAND
       Vandermonde matrix.
%
        V = VAND(P), where P is a vector, produces the (primal)
        Vandermonde matrix based on the points P, i.e. V(i,j) = P(j)^{(i-1)}.
%
%
        VAND(M,P) is a rectangular version of VAND(P) with M rows.
        Special case: If P is a scalar then P equally spaced points on [0,1]
%
%
                      are used.
%
        Reference:
%
        N.J. Higham, Stability analysis of algorithms for solving
        confluent Vandermonde-like systems, SIAM J. Matrix Anal. Appl.,
%
%
        11 (1990), pp. 23-41.
```

```
function A = wathen(nx, ny, k)
```

%WATHEN	Wathen matrix - a finite element matrix (sparse, random entries).
%	A = WATHEN(NX,NY) is a sparse random N-by-N finite element matrix
%	where N = $3*NX*NY + 2*NX + 2*NY + 1$.
%	A is precisely the 'consistent mass matrix' for a regular NX-by-NY
%	grid of 8-node (serendipity) elements in 2 space dimensions.
%	A is symmetric positive definite for any (positive) values of
%	the 'density', RHO(NX,NY), which is chosen randomly in this routine.
%	In particular, if $D = DIAG(DIAG(A))$, then
%	0.25 <= EIG(INV(D)*A) <= 4.5
%	for any positive integers NX and NY and any densities RHO(NX,NY).
%	This diagonally scaled matrix is returned by WATHEN(NX,NY,1).
%	Reference:
%	A.J. Wathen, Realistic eigenvalue bounds for the Galerkin
%	mass matrix, IMA J. Numer. Anal., 7 (1987), pp. 449-457.

```
function [A, b] = wilk(n)
```

%WILK	Various specific matrices devised/discussed by Wilkinson.
%	[A, b] = WILK(N) is the matrix or system of order N.
%	N = 3: upper triangular system Ux=b illustrating inaccurate solution.
%	N = 4: lower triangular system Lx=b, ill-conditioned.
%	N = 5: HILB(6)(1:5,2:6)*1.8144. Symmetric positive definite.
%	N = 21: W21+, tridiagonal. Eigenvalue problem.
%	References:
%	J.H. Wilkinson, Error analysis of direct methods of matrix inversion,
%	J. Assoc. Comput. Mach., 8 (1961), pp. 281-330.
%	J.H. Wilkinson, Rounding Errors in Algebraic Processes, Notes on Applied
%	Science No. 32, Her Majesty's Stationery Office, London, 1963.
%	J.H. Wilkinson, The Algebraic Eigenvalue Problem, Oxford University
%	Press, 1965.

Acknowledgements

In preparing the earlier test matrix collections I benefited from the helpful suggestions of people too numerous to mention. While working on version 2.0 of the toolbox I received valuable advice from Cleve Moler and Nick Trefethen, and Per Christian Hansen offered helpful comments on a draft version of the manual accompanying version 2.0.

References

- E. Anderson, Z. Bai, C. H. Bischof, J. W. Demmel, J. J. Dongarra, J. J. Du Croz, A. Greenbaum, S. J. Hammarling, A. McKenney, S. Ostrouchov, and D. C. Sorensen. *LAPACK Users' Guide*. Society for Industrial and Applied Mathematics, Philadelphia, PA, USA, 1992. ISBN 0-89871-294-7. xv+118+listings pp.
- [2] Zhaojun Bai. A collection of test matrices for large scale nonsymmetric eigenvalue problems (version 1.0). Manuscript, July 1994.
- [3] Richard Bartels and Barry Joe. On generating discrete linear l_{∞} test problems. SIAM J. Sci. Stat. Comput., 10(3):550-561, 1989.
- [4] James R. Bunch and Linda Kaufman. Some stable methods for calculating inertia and solving symmetric linear systems. *Math. Comp.*, 31(137):163-179, 1977.
- [5] Denise Chen and Cleve Moler. Symbolic Math Toolbox: User's Guide. The MathWorks, Inc., Natick, MA, USA, 1993.
- [6] A. K. Cline and R. K. Rew. A set of counter-examples to three condition number estimators. SIAM J. Sci. Stat. Comput., 4(4):602-611, 1983.
- [7] James W. Demmel and A. McKenney. A test matrix generation suite. Preprint MCS-P69-0389, Mathematics and Computer Science Division, Argonne National Laboratory, IL, USA, March 1989. 16 pp. LAPACK Working Note 9.
- [8] Iain S. Duff, Roger G. Grimes, and John G. Lewis. Sparse matrix test problems. ACM Trans. Math. Software, 15(1):1-14, 1989.
- [9] Iain S. Duff, Roger G. Grimes, and John G. Lewis. Users' guide for the Harwell-Boeing sparse matrix collection (release 1). Report RAL-92-086, Atlas Centre, Rutherford Appleton Laboratory, Didcot, Oxon, UK, December 1992. 84 pp.
- [10] W. H. Enright and J. D. Pryce. Two FORTRAN packages for assessing initial value methods. ACM Trans. Math. Soft., 13(1):1-27, 1987.
- [11] Werner L. Frank. Computing eigenvalues of complex matrices by determinant evaluation and by methods of Danilewski and Wielandt. J. Soc. Indust. Appl. Math., 6:378-392, 1958.
- [12] F. R. Gantmacher. The Theory of Matrices, volume two. Chelsea, New York, 1959. ISBN 0-8284-0133-0. ix+276 pp.
- [13] David M. Gay. Electronic mail distribution of linear programming test problems. Mathematical Programming Society COAL Newsletter, December:10-12, 1985.
- [14] Gene H. Golub and Charles F. Van Loan. Matrix Computations. Johns Hopkins University Press, Baltimore, MD, USA, second edition, 1989. ISBN 0-8018-3772-3 (hardback), 0-8018-3739-1 (paperback). xix+642 pp.
- [15] Robert T. Gregory and David L. Karney. A Collection of Matrices for Testing Computational Algorithms. Wiley, New York, 1969. ISBN 0-88275-649-4. ix+154 pp. Reprinted with corrections by Robert E. Krieger, Huntington, New York, 1978.
- [16] Per Christian Hansen. Regularization tools. A Matlab package for analysis and solution of discrete ill-posed problems. Report UNIC-92-03, UNI-C, Technical University of Denmark, DK-2800 Lyngby, Denmark, June 1992.

- [17] Per Christian Hansen. Test matrices for regularization methods. SIAM J. Sci. Comput., 16(2):506-512, 1995.
- [18] Nicholas J. Higham. Computing the polar decomposition—with applications. SIAM J. Sci. Stat. Comput., 7(4):1160-1174, October 1986.
- [19] Nicholas J. Higham. A collection of test matrices in MATLAB. Numerical Analysis Report No. 172, University of Manchester, Manchester, England, July 1989.
- [20] Nicholas J. Higham. How accurate is Gaussian elimination? In D. F. Griffiths and G. A. Watson, editors, Numerical Analysis 1989, Proceedings of the 13th Dundee Conference, volume 228 of Pitman Research Notes in Mathematics, pages 137-154. Longman Scientific and Technical, Essex, UK, 1990.
- [21] Nicholas J. Higham. Algorithm 694: A collection of test matrices in MATLAB. ACM Trans. Math. Software, 17(3):289-305, September 1991.
- [22] Nicholas J. Higham. Estimating the matrix p-norm. Numer. Math., 62:539-555, 1992.
- [23] Nicholas J. Higham. Optimization by direct search in matrix computations. SIAM J. Matrix Anal. Appl., 14(2):317-333, April 1993.
- [24] Nicholas J. Higham. The Test Matrix Toolbox for Matlab. Numerical Analysis Report No. 237, Manchester Centre for Computational Mathematics, Manchester, England, December 1993. 76 pp.
- [25] Nicholas J. Higham. The matrix sign decomposition and its relation to the polar decomposition. *Linear Algebra and Appl.*, 212/213:3-20, 1994.
- [26] Nicholas J. Higham. Accuracy and Stability of Numerical Algorithms. Society for Industrial and Applied Mathematics, Philadelphia, PA, USA, 1996. ISBN 0-89871-355-2. Approx xxiv+690 pp. In press.
- [27] Nicholas J. Higham and Desmond J. Higham. Large growth factors in Gaussian elimination with pivoting. SIAM J. Matrix Anal. Appl., 10(2):155-164, April 1989.
- [28] Roger A. Horn and Charles R. Johnson. Matrix Analysis. Cambridge University Press, 1985. ISBN 0-521-30586-1. xiii+561 pp.
- [29] Roger A. Horn and Charles R. Johnson. Topics in Matrix Analysis. Cambridge University Press, 1991. ISBN 0-521-30587-X. viii+607 pp.
- [30] W. Kahan. Numerical linear algebra. Canadian Math. Bulletin, 9:757-801, 1966.
- [31] I. J. Lustig. An analysis of an available set of linear programming test problems. Computers and Operations Research, 16:173–184, 1989.
- [32] Cleve B. Moler. MATLAB's magical mystery tour. The MathWorks Newsletter, 7(1):8-9, 1993.
- [33] J. J. Moré, B. S. Garbow, and K. E. Hillstrom. Testing unconstrained optimization software. ACM Trans. Math. Software, 7:17-41, 1981.
- [34] John R. Rice and R. E. Boisvert. Solving Elliptic Problems using ELLPACK. Springer-Verlag, New York, 1985.
- [35] A. Ruhe. Closest normal matrix finally found! BIT, 27:585–598, 1987.

- [36] H. Rutishauser. On test matrices. In Programmation en Mathématiques Numériques, Besançon, 1966, volume 7 (no. 165) of Éditions Centre Nat. Recherche Sci., Paris, pages 349-365, 1968.
- [37] G. W. Stewart. Updating a rank-revealing ULV decomposition. SIAM J. Matrix Anal. Appl., 14(2):494-499, 1993.
- [38] J. Stoer and C. Witzgall. Transformations by diagonal matrices in a normed space. Numer. Math., 4:158-171, 1962.
- [39] Olga Taussky and Marvin Marcus. Eigenvalues of finite matrices. In John Todd, editor, Survey of Numerical Analysis, pages 279–313. McGraw-Hill, New York, 1962.
- [40] Lloyd N. Trefethen. Pseudospectra of matrices. In D. F. Griffiths and G. A. Watson, editors, Numerical Analysis 1991, Proceedings of the 14th Dundee Conference, volume 260 of Pitman Research Notes in Mathematics, pages 234-266. Longman Scientific and Technical, Essex, UK, 1992.
- [41] Lloyd N. Trefethen. Spectra and Pseudospectra: The Behavior of Non-Normal Matrices and Operators. Book in preparation.
- [42] J. M. Varah. A generalization of the Frank matrix. SIAM J. Sci. Stat. Comput., 7(3): 835-839, 1986.
- [43] Joan R. Westlake. A Handbook of Numerical Matrix Inversion and Solution of Linear Equations. Wiley, New York, 1968.
- [44] J. H. Wilkinson. Error analysis of floating-point computation. Numer. Math., 2:319-340, 1960.
- [45] J. H. Wilkinson. The Algebraic Eigenvalue Problem. Oxford University Press, 1965. ISBN 0-19-853403-5 (hardback), 0-19-853418-3 (paperback). xviii+662 pp.
- [46] G. Zielke. Report on test matrices for generalized inverses. Computing, 36:105–162, 1986.